

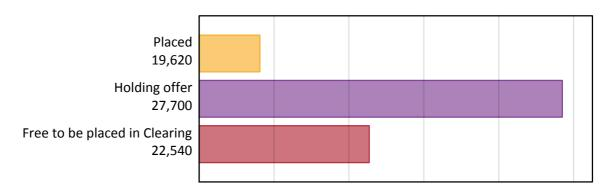
# **Daily Clearing Analysis: Overview**

# Analysis at 00:05 on Tuesday 4 August 2015 (SQA results day)

# **A.1 Applicants by type and status from outside the EU, 2015 cycle** Applicants at SQA results day

Applicant type	Status	2015
Main scheme	Placed (Clearing)	340
	Placed (Adjustment)	0
	Placed (Firm)	17,100
	Placed (Insurance)	800
	Placed (Other)	1,300
	Holding offer	27,700
	Free to be placed in Clearing	22,540
Direct to Clearing	Placed (Direct to Clearing)	80
	Other (Direct to Clearing)	650
All applicants	Placed	19,620

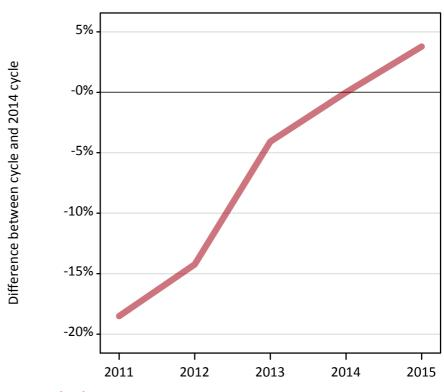
#### A.2 Summary of applicants who are placed, holding offers or free to be placed in Clearing, from outside the EU



## A.3 All placed applicants from outside the EU: SQA results day

All placed applicants: change relative to 2014 cycle totals

Placed



### A.4 All placed applicants from outside the EU: SQA results day

All placed applicants: applicants at SQA results day

Applicant type	Status	2011	2012	2013	2014	2015
All applicants	Placed	15,410	16,220	18,140	18,910	19,620

### A.5 All placed applicants from outside the EU: SQA results day

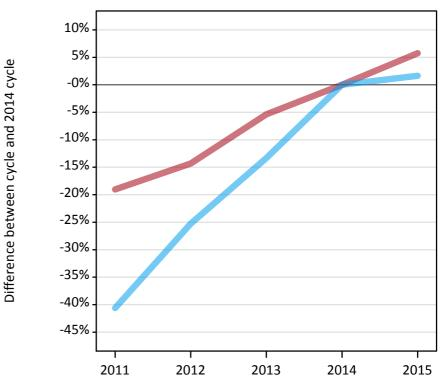
All placed applicants: change relative to 2014 cycle totals

Applicant type St	tatus	2011	2012	2013	2014	2015
All applicants Pl	laced	-19%	-14%	-4%	0%	4%

#### A.6 Placed main scheme applicants from outside the EU: SQA results day

Selected placed routes: change relative to 2014 cycle totals

Placed (Firm)
Placed (Insurance)



#### A.7 Placed main scheme applicants from outside the EU: SQA results day

All Main scheme placed routes (excluding Adjustment): applicants at SQA results day

Applicant type	Status	2011	2012	2013	2014	2015
Main scheme	Placed (Clearing)	180	200	280	310	340
	Placed (Firm)	13,090	13,850	15,300	16,170	17,100
	Placed (Insurance)	470	590	680	790	800
	Placed (Other)	1,630	1,510	1,770	1,560	1,300

## A.8 Placed main scheme applicants from outside the EU: SQA results day

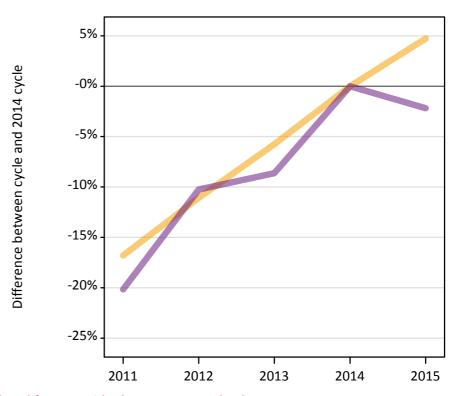
Selected placed routes: change relative to 2014 cycle totals

Applicant type	Status	2011	2012	2013	2014	2015
Main scheme	Placed (Firm)	-19%	-14%	-5%	0%	6%
	Placed (Insurance)	-41%	-25%	-13%	0%	2%

#### A.9 Main scheme applicants not currently placed from outside the EU: SQA results day

Applicants in unplaced states: change relative to 2014 cycle totals

Holding offer
Free to be placed in Clearing



# A.10 Main scheme applicants not currently placed from outside the EU: SQA results day

Applicants in unplaced states: applicants at SQA results day

Applicant type	Status	2011	2012	2013	2014	2015
Main scheme	Holding offer	22,010	23,520	24,930	26,450	27,700
	Free to be placed in Clearing	18,400	20,690	21,060	23,050	22,540

#### A.11 Main scheme applicants not currently placed from outside the EU: SQA results day

Applicants in unplaced states: change relative to 2014 cycle totals

Applicant type	Status	2011	2012	2013	2014	2015
Main scheme	Holding offer	-17%	-11%	-6%	0%	5%
	Free to be placed in Clearing	-20%	-10%	-9%	0%	-2%