

Daily Clearing Analysis: Overview

Analysis at 00:05 on Tuesday 18 August 2015 (5 days after A level results day - No Scot.X1)

AX.1 Applicants by type and status from the EU - excluding UK, 2015 cycle

| Applicant type | Status | 2015 |
|--------------------|-------------------------------|--------|
| Main scheme | Placed (Clearing) | 810 |
| | Placed (Adjustment) | 40 |
| | Placed (Firm) | 21,980 |
| | Placed (Insurance) | 1,880 |
| | Placed (Other) | 950 |
| | Holding offer | 7,680 |
| | Free to be placed in Clearing | 14,200 |
| Direct to Clearing | Placed (Direct to Clearing) | 220 |
| | Other (Direct to Clearing) | 380 |
| All applicants | Placed | 25,870 |

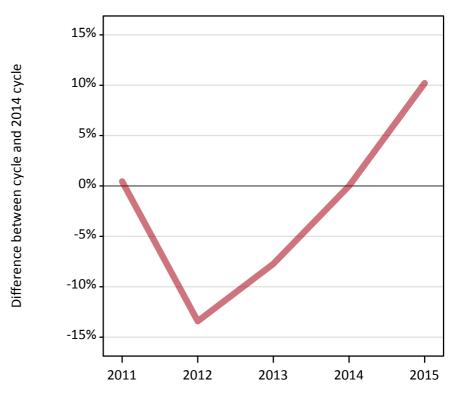
AX.2 Summary of applicants who are placed, holding offers or free to be placed in Clearing (the EU - excluding UK)



AX.3 All placed applicants from the EU - excluding UK: 5 days after A level results day

All placed applicants: difference between cycle and 2014 cycle

Placed



AX.4 All placed applicants from the EU - excluding UK: 5 days after A level results day

All placed applicants: applicants at 5 days after A level results day

| Applicant type | Status | 2011 | 2012 | 2013 | 2014 | 2015 |
|----------------|--------|--------|--------|--------|--------|--------|
| All applicants | Placed | 23,580 | 20,330 | 21,660 | 23,470 | 25,870 |

AX.5 All placed applicants from the EU - excluding UK: 5 days after A level results day

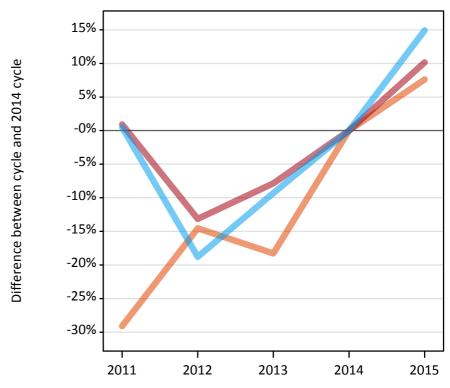
All placed applicants: difference between cycle and 2014 cycle

| Applicant type Status | 201: | . 2012 | 2013 | 2014 | 2015 |
|-----------------------|------|--------|------|------|------|
| All applicants Placed | 0% | -13% | -8% | 0% | 10% |

AX.6 Placed main scheme applicants from the EU - excluding UK: 5 days after A level results day

Selected placed routes: difference between cycle and 2014 cycle

Placed (Clearing)
Placed (Firm)
Placed (Insurance)



AX.7 Placed main scheme applicants from the EU - excluding UK: 5 days after A level results day All Main scheme placed routes (excluding Adjustment): applicants at 5 days after A level results day

| Applicant type | Status | 2011 | 2012 | 2013 | 2014 | 2015 |
|----------------|--------------------|--------|--------|--------|--------|--------|
| Main scheme | Placed (Clearing) | 530 | 640 | 610 | 750 | 810 |
| | Placed (Firm) | 20,140 | 17,330 | 18,390 | 19,950 | 21,980 |
| | Placed (Insurance) | 1,640 | 1,330 | 1,480 | 1,630 | 1,880 |
| | Placed (Other) | 1,140 | 850 | 950 | 940 | 950 |

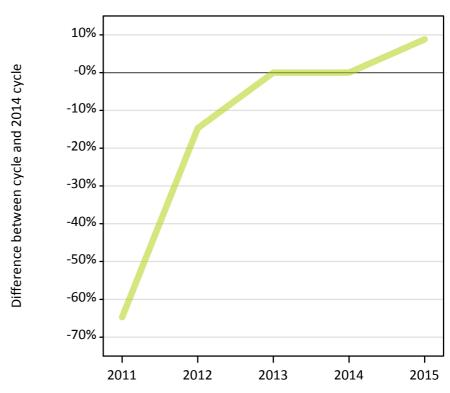
AX.8 Placed main scheme applicants from the EU - excluding UK: 5 days after A level results day Selected placed routes: difference between cycle and 2014 cycle

| Applicant type | Status | 2011 | 2012 | 2013 | 2014 | 2015 |
|----------------|--------------------|------|------|------|------|------|
| Main scheme | Placed (Clearing) | -29% | -15% | -18% | 0% | 8% |
| | Placed (Firm) | 1% | -13% | -8% | 0% | 10% |
| | Placed (Insurance) | 0% | -19% | -9% | 0% | 15% |

AX.9 Main scheme applicants placed through adjustment: 5 days after A level results day

Placed through adjustment: difference between cycle and 2014 cycle

Placed (Adjustment)



AX.10 Main scheme applicants placed through adjustment: 5 days after A level results day Placed through adjustment: applicants at 5 days after A level results day

| Applicant type | Status | 2011 | 2012 | 2013 | 2014 | 2015 |
|----------------|---------------------|------|------|------|------|------|
| Main scheme | Placed (Adjustment) | 10 | 30 | 30 | 30 | 40 |

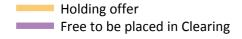
AX.11 Main scheme applicants placed through adjustment: 5 days after A level results day

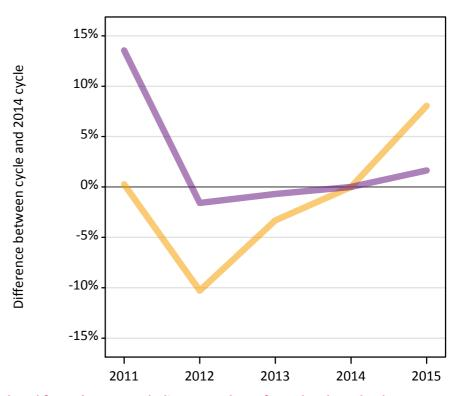
Placed through adjustment: difference between cycle and 2014 cycle

| Applicant | t type Status | 2011 | 2012 | 2013 | 2014 | 2015 |
|-----------|-------------------------|------|------|------|------|------|
| Main sch | eme Placed (Adjustment) | -65% | -15% | 0% | 0% | 9% |

AX.12 Main scheme applicants not currently placed from the EU - excluding UK: 5 days after A level results day

Applicants in unplaced states: difference between cycle and 2014 cycle





AX.13 Main scheme applicants not currently placed from the EU - excluding UK: 5 days after A level results day Applicants in unplaced states: applicants at 5 days after A level results day

| Applicant type | Status | 2011 | 2012 | 2013 | 2014 | 2015 |
|----------------|-------------------------------|--------|--------|--------|--------|--------|
| Main scheme | Holding offer | 7,130 | 6,380 | 6,870 | 7,110 | 7,680 |
| | Free to be placed in Clearing | 15,870 | 13,750 | 13,880 | 13,970 | 14,200 |

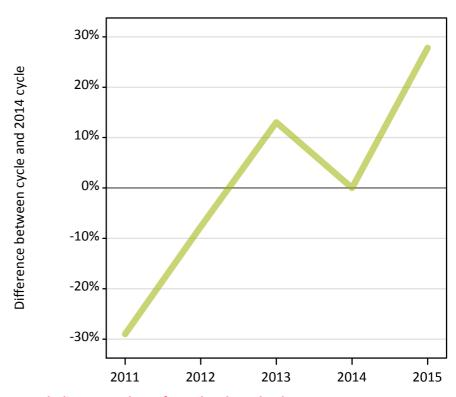
AX.14 Main scheme applicants not currently placed from the EU - excluding UK: 5 days after A level results day Applicants in unplaced states: difference between cycle and 2014 cycle

| Applicant type | Status | 2011 | 2012 | 2013 | 2014 | 2015 |
|----------------|-------------------------------|------|------|------|------|------|
| Main scheme | Holding offer | 0% | -10% | -3% | 0% | 8% |
| | Free to be placed in Clearing | 14% | -2% | -1% | 0% | 2% |

AX.15 Direct to Clearing applicants from the EU - excluding UK: 5 days after A level results day

Placed (Direct to Clearing): difference between cycle and 2014 cycle

Placed (Direct to Clearing)



AX.16 Direct to Clearing applicants from the EU - excluding UK: 5 days after A level results day Direct to Clearing 5 days after A level results day

| Applicant type | Status | 2011 | 2012 | 2013 | 2014 | 2015 |
|--------------------|-----------------------------|------|------|------|------|------|
| Direct to Clearing | Placed (Direct to Clearing) | 120 | 160 | 190 | 170 | 220 |
| | Other (Direct to Clearing) | 510 | 380 | 370 | 360 | 380 |

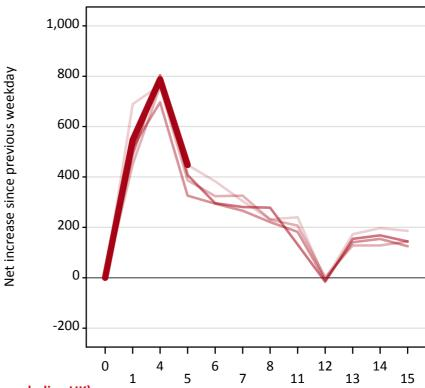
AX.17 Direct to Clearing applicants from the EU - excluding UK: 5 days after A level results day Placed (Direct to Clearing): difference between cycle and 2014 cycle

| Applicant type Status | 201 | 2012 | 2013 | 2014 | 2015 |
|---------------------------------|----------------------|------|------|------|------|
| Direct to Clearing Placed (Dire | ct to Clearing) -299 | -8% | 13% | 0% | 28% |

AX.18 All Placed: Daily net change (from the EU - excluding UK)

Net increase since previous weekday (2015 cycle up to 5 days after A level results day)





AX.19 All Placed: Daily net change (from the EU - excluding UK)

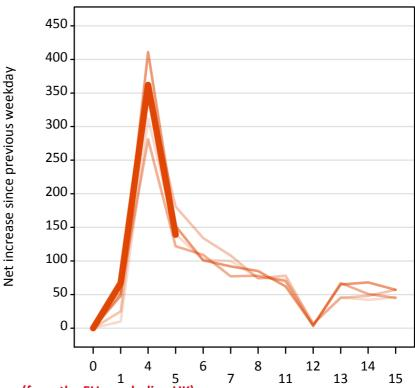
Net increase since previous weekday (2015 cycle up to 5 days after A level results day)

| Applicant status, days since A le | vel results day | 2011 | 2012 | 2013 | 2014 | 2015 |
|-----------------------------------|-----------------|------|------|------|------|------|
| All Placed | 0 | 0 | 0 | 0 | 0 | 0 |
| | 1 | 690 | 450 | 520 | 490 | 550 |
| | 4 | 760 | 760 | 700 | 800 | 790 |
| | 5 | 450 | 390 | 330 | 410 | 450 |
| | 6 | 380 | 320 | 290 | 300 | |
| | 7 | 300 | 330 | 270 | 280 | |
| | 8 | 230 | 230 | 220 | 280 | |
| | 11 | 240 | 210 | 180 | 130 | |
| | 12 | -10 | 0 | -10 | -20 | |
| | 13 | 170 | 130 | 140 | 150 | |
| | 14 | 200 | 130 | 150 | 170 | |
| | 15 | 190 | 140 | 130 | 140 | |

AX.20 Placed through Clearing only: Daily net change (from the EU - excluding UK)

Net increase since previous weekday (2015 cycle up to 5 days after A level results day)





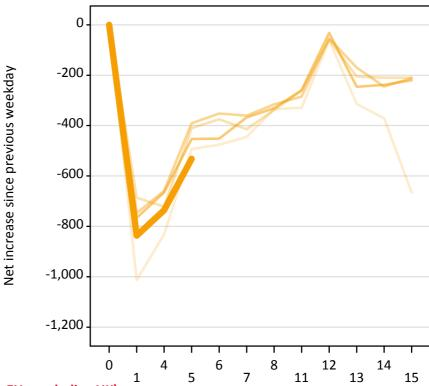
AX.21 Placed through Clearing only: Daily net change (from the EU - excluding UK)
Net increase since previous weekday (2015 cycle up to 5 days after A level results day)

| Applicant status, days since A level results day | | 2011 | 2012 | 2013 | 2014 | 2015 |
|--|----|------|------|------|------|------|
| Placed through Clearing only | 0 | 0 | 0 | 0 | 0 | 0 |
| | 1 | 10 | 30 | 50 | 50 | 70 |
| | 4 | 310 | 350 | 280 | 410 | 360 |
| | 5 | 140 | 180 | 120 | 150 | 140 |
| | 6 | 100 | 130 | 110 | 100 | |
| | 7 | 100 | 110 | 80 | 90 | |
| | 8 | 80 | 70 | 80 | 90 | |
| | 11 | 70 | 80 | 70 | 60 | |
| | 12 | 10 | 10 | 0 | 0 | |
| | 13 | 50 | 50 | 70 | 70 | |
| | 14 | 40 | 50 | 50 | 70 | |
| | 15 | 50 | 60 | 50 | 60 | |

AX.22 Holding Offer: Daily net change (from the EU - excluding UK)

Net increase since previous weekday (2015 cycle up to 5 days after A level results day)





AX.23 Holding Offer: Daily net change (from the EU - excluding UK)

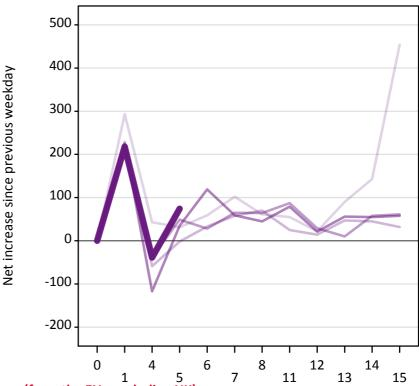
Net increase since previous weekday (2015 cycle up to 5 days after A level results day)

| Applicant status, days since A level results day | | 2011 | 2012 | 2013 | 2014 | 2015 |
|--|----|--------|------|------|------|------|
| Holding Offer | 0 | 0 | 0 | 0 | 0 | 0 |
| | 1 | -1,010 | -690 | -750 | -770 | -840 |
| | 4 | -830 | -720 | -660 | -670 | -740 |
| | 5 | -490 | -410 | -390 | -450 | -530 |
| | 6 | -480 | -380 | -350 | -450 | |
| | 7 | -450 | -410 | -360 | -370 | |
| | 8 | -330 | -340 | -320 | -330 | |
| | 11 | -330 | -260 | -290 | -260 | |
| | 12 | -60 | -60 | -50 | -30 | |
| | 13 | -310 | -210 | -170 | -250 | |
| | 14 | -370 | -210 | -250 | -240 | |
| | 15 | -670 | -210 | -210 | -220 | |

AX.24 Free to be placed in Clearing: Daily net change (from the EU - excluding UK)

Net increase since previous weekday (2015 cycle up to 5 days after A level results day)





1 5
AX.25 Free to be placed in Clearing: Daily net change (from the EU - excluding UK)
Net increase since previous weekday (2015 cycle up to 5 days after A level results day)

| Applicant status, days since A level results day | | 2011 | 2012 | 2013 | 2014 | 2015 |
|--|----|------|------|------|------|------|
| Free to be placed in Clearing | 0 | 0 | 0 | 0 | 0 | 0 |
| | 1 | 290 | 230 | 210 | 230 | 220 |
| | 4 | 40 | -60 | -40 | -120 | -40 |
| | 5 | 30 | 0 | 50 | 40 | 70 |
| | 6 | 60 | 30 | 30 | 120 | |
| | 7 | 100 | 60 | 70 | 60 | |
| | 8 | 60 | 70 | 60 | 50 | |
| | 11 | 60 | 30 | 90 | 80 | |
| | 12 | 20 | 10 | 30 | 20 | |
| | 13 | 90 | 50 | 10 | 60 | |
| | 14 | 140 | 50 | 60 | 60 | |
| | 15 | 450 | 30 | 60 | 60 | |