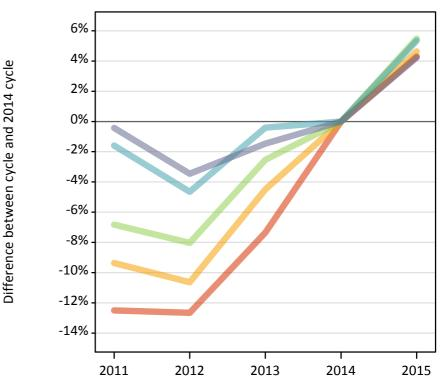
# **Daily Clearing Analysis: POLAR3**



Quintile 1
Quintile 2
Quintile 3
Quintile 4
Quintile 5



#### P.2 Placed 18 year old applicants from England by POLAR3 quintile: 5 days after A level results day

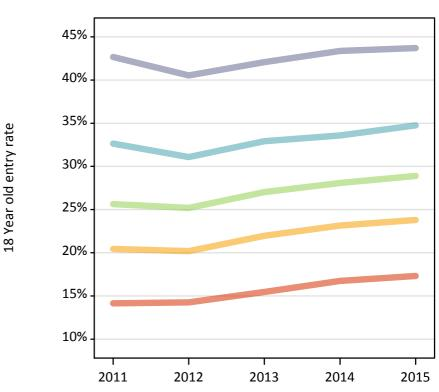
Applicant Status	POLAR3	2011	2012	2013	2014	2015
Placed	Quintile 1	17,710	17,680	18,750	20,240	21,110
	Quintile 2	25,930	25,560	27,320	28,600	29,930
	Quintile 3	33,600	33,170	35,150	36,070	38,040
	Quintile 4	41,730	40,430	42,230	42,400	44,670
	Quintile 5	56,580	54,860	56,000	56,830	59,240

#### **P.3 Placed 18 year old applicants from England by POLAR3 quintile: 5 days after A level results day** Placed 18 year old applicants: change relative to 2014 cycle totals

Applicant Status	POLAR3	2011	2012	2013	2014	2015
Placed	Quintile 1	-13%	-13%	-7%	0%	4%
	Quintile 2	-9%	-11%	-4%	0%	5%
	Quintile 3	-7%	-8%	-3%	0%	5%
	Quintile 4	-2%	-5%	-0%	0%	5%
	Quintile 5	-0%	-3%	-1%	0%	4%

# **P.4 Placed 18 year old applicants from England by POLAR3 quintile: 5 days after A level results day** Placed 18 year old applicants: entry rate





# **P.5 Placed 18 year old applicants from England by POLAR3 quintile: 5 days after A level results day** Placed 18 year old applicants: entry rate

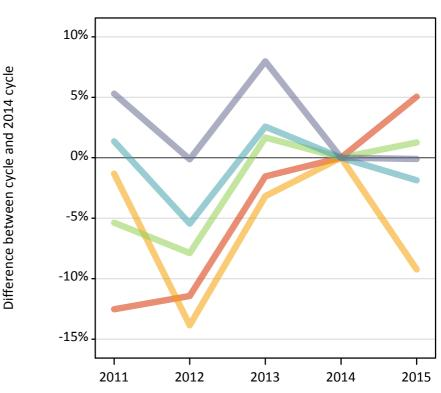
Applicant Status	POLAR3	2011	2012	2013	2014	2015
Placed	Quintile 1	14.1%	14.3%	15.5%	16.7%	17.3%
	Quintile 2	20.4%	20.2%	22.0%	23.1%	23.8%
	Quintile 3	25.6%	25.2%	27.0%	28.1%	28.9%
	Quintile 4	32.6%	31.1%	32.9%	33.6%	34.7%
	Quintile 5	42.7%	40.5%	42.1%	43.4%	43.7%

# P.6 Placed 18 year old applicants from England by POLAR3 quintile: 5 days after A level results day

Applicant Status	POLAR3	2011	2012	2013	2014	2015
Placed	Quintile 1	100	100	100	100	100
	Quintile 2	144	142	142	138	137
	Quintile 3	181	177	175	168	167
	Quintile 4	231	218	213	200	201
	Quintile 5	302	284	272	259	252

## **P.7 Placed 18 year old applicants from Northern Ireland by POLAR3 quintile: 5 days after A level results day** Placed 18 year old applicants: change relative to 2014 cycle totals





## P.8 Placed 18 year old applicants from Northern Ireland by POLAR3 quintile: 5 days after A level results day

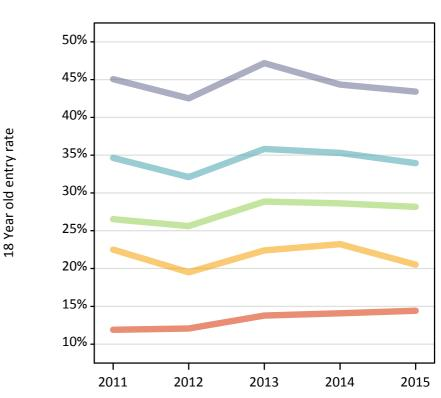
Applicant Status	POLAR3	2011	2012	2013	2014	2015
Placed	Quintile 1	400	400	450	460	480
	Quintile 2	750	650	730	760	690
	Quintile 3	1,130	1,100	1,210	1,190	1,210
	Quintile 4	2,400	2,240	2,430	2,370	2,320
	Quintile 5	3,220	3,060	3,300	3,060	3,060

### **P.9 Placed 18 year old applicants from Northern Ireland by POLAR3 quintile: 5 days after A level results day** Placed 18 year old applicants: change relative to 2014 cycle totals

Applicant Status	POLAR3	2011	2012	2013	2014	2015
Placed	Quintile 1	-13%	-11%	-2%	0%	5%
	Quintile 2	-1%	-14%	-3%	0%	-9%
	Quintile 3	-5%	-8%	2%	0%	1%
	Quintile 4	1%	-5%	3%	0%	-2%
	Quintile 5	5%	-0%	8%	0%	-0%

## **P.10 Placed 18 year old applicants from Northern Ireland by POLAR3 quintile: 5 days after A level results day** Placed 18 year old applicants: entry rate





# **P.11 Placed 18 year old applicants from Northern Ireland by POLAR3 quintile: 5 days after A level results day** Placed 18 year old applicants: entry rate

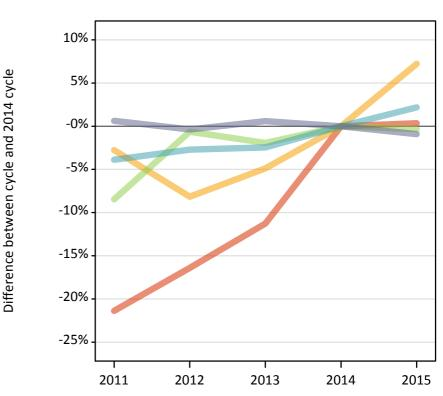
Applicant Status	POLAR3	2011	2012	2013	2014	2015
Placed	Quintile 1	11.9%	12.1%	13.8%	14.1%	14.4%
	Quintile 2	22.5%	19.5%	22.4%	23.2%	20.5%
	Quintile 3	26.5%	25.6%	28.9%	28.6%	28.2%
	Quintile 4	34.6%	32.1%	35.8%	35.3%	34.0%
	Quintile 5	45.1%	42.5%	47.2%	44.3%	43.4%

#### **P.12 Placed 18 year old applicants from Northern Ireland by POLAR3 quintile: 5 days after A level results day** Placed 18 year old applicants: entry rate (indexed to 100 = Quintile 1)

Applicant Status	POLAR3	2011	2012	2013	2014	2015
Placed	Quintile 1	100	100	100	100	100
	Quintile 2	189	162	163	165	142
	Quintile 3	223	212	209	203	195
	Quintile 4	291	266	260	251	235
	Quintile 5	379	352	342	315	301

## **P.13 Placed 18 year old applicants from Scotland by POLAR3 quintile: 5 days after A level results day** Placed 18 year old applicants: change relative to 2014 cycle totals





## P.14 Placed 18 year old applicants from Scotland by POLAR3 quintile: 5 days after A level results day

Applicant Status	POLAR3	2011	2012	2013	2014	2015
Placed	Quintile 1	460	490	520	590	590
	Quintile 2	1,340	1,260	1,310	1,370	1,470
	Quintile 3	1,990	2,160	2,140	2,180	2,170
	Quintile 4	3,220	3,260	3,270	3,350	3,420
	Quintile 5	6,760	6,690	6,750	6,710	6,650

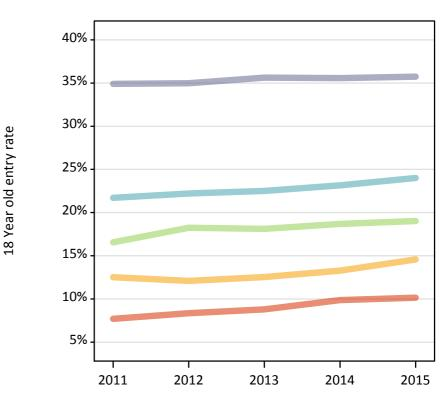
# P.15 Placed 18 year old applicants from Scotland by POLAR3 quintile: 5 days after A level results day

Placed 18 year old applicants: change relative to 2014 cycle totals

Applicant Status	POLAR3	2011	2012	2013	2014	2015
Placed	Quintile 1	-21%	-16%	-11%	0%	0%
	Quintile 2	-3%	-8%	-5%	0%	7%
	Quintile 3	-8%	-1%	-2%	0%	-0%
	Quintile 4	-4%	-3%	-2%	0%	2%
	Quintile 5	1%	-0%	1%	0%	-1%

# **P.16 Placed 18 year old applicants from Scotland by POLAR3 quintile: 5 days after A level results day** Placed 18 year old applicants: entry rate





# **P.17 Placed 18 year old applicants from Scotland by POLAR3 quintile: 5 days after A level results day** Placed 18 year old applicants: entry rate

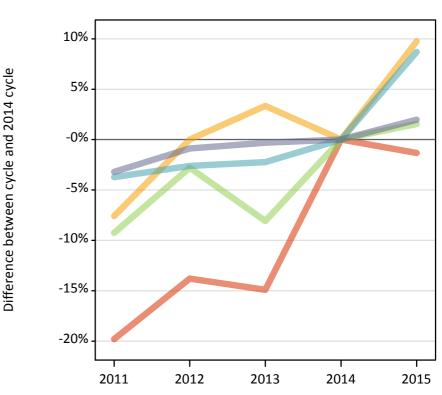
Applicant Status	POLAR3	2011	2012	2013	2014	2015
Placed	Quintile 1	7.7%	8.4%	8.8%	9.9%	10.1%
	Quintile 2	12.5%	12.1%	12.5%	13.3%	14.6%
	Quintile 3	16.6%	18.2%	18.1%	18.7%	19.0%
	Quintile 4	21.7%	22.2%	22.5%	23.1%	24.0%
	Quintile 5	34.9%	35.0%	35.6%	35.6%	35.7%

# P.18 Placed 18 year old applicants from Scotland by POLAR3 quintile: 5 days after A level results day

Applicant Status	POLAR3	2011	2012	2013	2014	2015
Placed	Quintile 1	100	100	100	100	100
	Quintile 2	162	145	143	135	144
	Quintile 3	215	218	206	190	187
	Quintile 4	282	266	256	235	237
	Quintile 5	453	419	405	361	352

## **P.19 Placed 18 year old applicants from Wales by POLAR3 quintile: 5 days after A level results day** Placed 18 year old applicants: change relative to 2014 cycle totals





## P.20 Placed 18 year old applicants from Wales by POLAR3 quintile: 5 days after A level results day

Applicant Status	POLAR3	2011	2012	2013	2014	2015
Placed	Quintile 1	1,150	1,240	1,220	1,440	1,420
	Quintile 2	1,740	1,890	1,950	1,890	2,070
	Quintile 3	1,530	1,640	1,550	1,690	1,710
	Quintile 4	2,070	2,090	2,100	2,150	2,340
	Quintile 5	2,510	2,570	2,580	<b>2,</b> 590	2,640

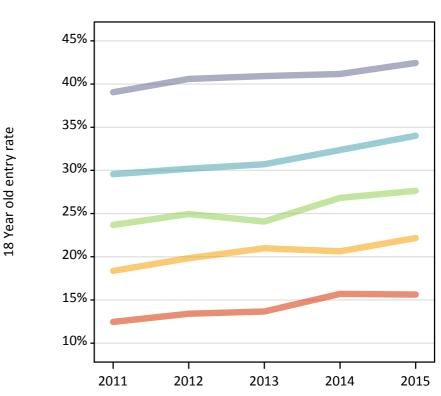
# P.21 Placed 18 year old applicants from Wales by POLAR3 quintile: 5 days after A level results day

Placed 18 year old applicants: change relative to 2014 cycle totals

Applicant Status	POLAR3	2011	2012	2013	2014	2015
Placed	Quintile 1	-20%	-14%	-15%	0%	-1%
	Quintile 2	-8%	0%	3%	0%	10%
	Quintile 3	-9%	-3%	-8%	0%	2%
	Quintile 4	-4%	-3%	-2%	0%	9%
	Quintile 5	-3%	-1%	-0%	0%	2%

# **P.22 Placed 18 year old applicants from Wales by POLAR3 quintile: 5 days after A level results day** Placed 18 year old applicants: entry rate





# **P.23 Placed 18 year old applicants from Wales by POLAR3 quintile: 5 days after A level results day** Placed 18 year old applicants: entry rate

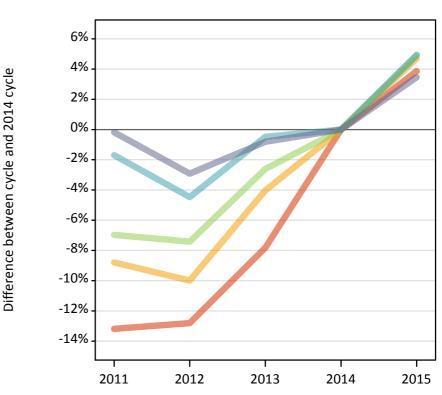
Applicant Status	POLAR3	2011	2012	2013	2014	2015
Placed	Quintile 1	12.5%	13.4%	13.7%	15.7%	15.6%
	Quintile 2	18.4%	19.8%	21.0%	20.6%	22.2%
	Quintile 3	23.7%	25.0%	24.1%	26.8%	27.6%
	Quintile 4	29.6%	30.2%	30.7%	32.4%	34.0%
	Quintile 5	39.1%	40.6%	40.9%	41.2%	42.4%

# P.24 Placed 18 year old applicants from Wales by POLAR3 quintile: 5 days after A level results day

Applicant Status	POLAR3	2011	2012	2013	2014	2015
Placed	Quintile 1	100	100	100	100	100
	Quintile 2	147	148	153	131	142
	Quintile 3	190	186	176	171	177
	Quintile 4	237	225	225	206	218
	Quintile 5	313	303	299	262	272

## **P.25 Placed 18 year old applicants from the UK by POLAR3 quintile: 5 days after A level results day** Placed 18 year old applicants: change relative to 2014 cycle totals





## P.26 Placed 18 year old applicants from the UK by POLAR3 quintile: 5 days after A level results day

Applicant Status	POLAR3	2011	2012	2013	2014	2015
Placed	Quintile 1	19,720	19,810	20,940	22,710	23,590
	Quintile 2	29,750	29,360	31,310	32,620	34,160
	Quintile 3	38,260	38,070	40,050	41,120	43,130
	Quintile 4	49,420	48,020	50,030	50,270	52,750
	Quintile 5	69,070	67,170	68,630	69,190	71,580

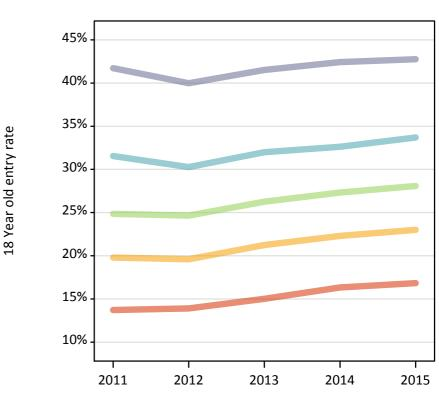
# P.27 Placed 18 year old applicants from the UK by POLAR3 quintile: 5 days after A level results day

Placed 18 year old applicants: change relative to 2014 cycle totals

Applicant Status	POLAR3	2011	2012	2013	2014	2015
Placed	Quintile 1	-13%	-13%	-8%	0%	4%
	Quintile 2	-9%	-10%	-4%	0%	5%
	Quintile 3	-7%	-7%	-3%	0%	5%
	Quintile 4	-2%	-4%	-0%	0%	5%
	Quintile 5	-0%	-3%	-1%	0%	3%

# **P.28 Placed 18 year old applicants from the UK by POLAR3 quintile: 5 days after A level results day** Placed 18 year old applicants: entry rate





# **P.29 Placed 18 year old applicants from the UK by POLAR3 quintile: 5 days after A level results day** Placed 18 year old applicants: entry rate

Applicant Status	POLAR3	2011	2012	2013	2014	2015
Placed	Quintile 1	13.7%	13.9%	15.0%	16.3%	16.8%
	Quintile 2	19.8%	19.6%	21.2%	22.3%	23.0%
	Quintile 3	24.9%	24.7%	26.3%	27.3%	28.1%
	Quintile 4	31.6%	30.3%	32.0%	32.6%	33.7%
	Quintile 5	41.7%	40.0%	41.5%	42.4%	42.8%

# P.30 Placed 18 year old applicants from the UK by POLAR3 quintile: 5 days after A level results day

Applicant Status	POLAR3	2011	2012	2013	2014	2015
Placed	Quintile 1	100	100	100	100	100
	Quintile 2	144	141	141	137	137
	Quintile 3	181	177	175	167	167
	Quintile 4	230	218	213	200	200
	Quintile 5	304	288	276	260	254