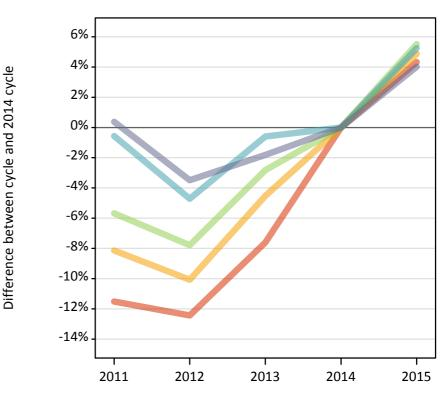
Daily Clearing Analysis: POLAR3

Analysis at 00:05 on Thursday 20 August 2015 (7 days after A level results day) P.1 Placed 18 year old applicants from England by POLAR3 quintile: 7 days after A level results day Placed 18 year old applicants: change relative to 2014 cycle totals

Quintile	1
Quintile	2
Quintile	3
Quintile	4
Quintile	5



P.2 Placed 18 year old applicants from England by POLAR3 quintile: 7 days after A level results day

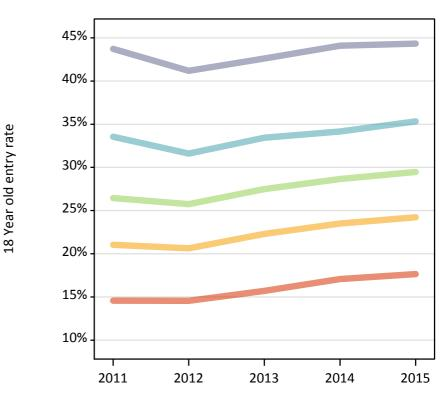
Applicant Status	POLAR3	2011	2012	2013	2014	2015
Placed	Quintile 1	18,250	18,060	19,050	20,620	21,510
	Quintile 2	26,690	26,130	27,740	29,050	30,470
	Quintile 3	34,690	33,920	35,750	36,780	38,810
	Quintile 4	42,900	41,110	42,890	43,150	45,410
	Quintile 5	57,990	55,750	56,720	57,770	60,090

P.3 Placed 18 year old applicants from England by POLAR3 quintile: 7 days after A level results day Placed 18 year old applicants: change relative to 2014 cycle totals

Applicant Status	POLAR3	2011	2012	2013	2014	2015
Placed	Quintile 1	-12%	-12%	-8%	0%	4%
	Quintile 2	-8%	-10%	-5%	0%	5%
	Quintile 3	-6%	-8%	-3%	0%	6%
	Quintile 4	-1%	-5%	-1%	0%	5%
	Quintile 5	0%	-3%	-2%	0%	4%

P.4 Placed 18 year old applicants from England by POLAR3 quintile: 7 days after A level results day Placed 18 year old applicants: entry rate





P.5 Placed 18 year old applicants from England by POLAR3 quintile: 7 days after A level results day Placed 18 year old applicants: entry rate

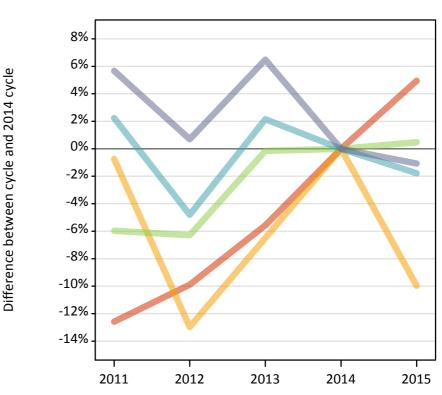
Applicant Status	POLAR3	2011	2012	2013	2014	2015
Placed	Quintile 1	14.6%	14.6%	15.7%	17.1%	17.6%
	Quintile 2	21.0%	20.6%	22.3%	23.5%	24.2%
	Quintile 3	26.5%	25.8%	27.5%	28.6%	29.5%
	Quintile 4	33.6%	31.6%	33.4%	34.2%	35.3%
	Quintile 5	43.7%	41.2%	42.6%	44.1%	44.3%

P.6 Placed 18 year old applicants from England by POLAR3 quintile: 7 days after A level results day

Applicant Status	POLAR3	2011	2012	2013	2014	2015
Placed	Quintile 1	100	100	100	100	100
	Quintile 2	144	142	142	138	137
	Quintile 3	182	177	175	168	167
	Quintile 4	230	217	213	200	200
	Quintile 5	300	283	271	258	251

P.7 Placed 18 year old applicants from Northern Ireland by POLAR3 quintile: 7 days after A level results day Placed 18 year old applicants: change relative to 2014 cycle totals





P.8 Placed 18 year old applicants from Northern Ireland by POLAR3 quintile: 7 days after A level results day

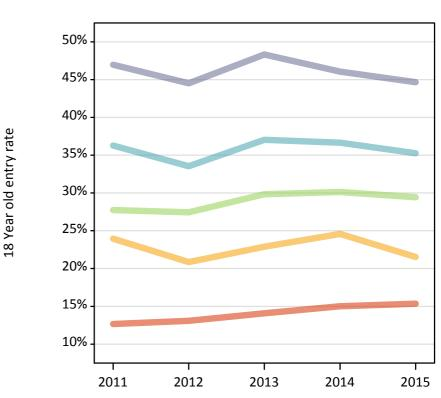
Applicant Status	POLAR3	2011	2012	2013	2014	2015
Placed	Quintile 1	420	440	460	490	510
	Quintile 2	800	700	750	800	720
	Quintile 3	1,180	1,180	1,250	1,260	1,260
	Quintile 4	2,510	2,340	2,510	2,460	2,410
	Quintile 5	3,360	3,200	3,380	3,180	3,140

P.9 Placed 18 year old applicants from Northern Ireland by POLAR3 quintile: 7 days after A level results day Placed 18 year old applicants: change relative to 2014 cycle totals

Applicant Status	POLAR3	2011	2012	2013	2014	2015
Placed	Quintile 1	-13%	-10%	-6%	0%	5%
	Quintile 2	-1%	-13%	-6%	0%	-10%
	Quintile 3	-6%	-6%	-0%	0%	0%
	Quintile 4	2%	-5%	2%	0%	-2%
	Quintile 5	6%	1%	6%	0%	-1%

P.10 Placed 18 year old applicants from Northern Ireland by POLAR3 quintile: 7 days after A level results day Placed 18 year old applicants: entry rate





P.11 Placed 18 year old applicants from Northern Ireland by POLAR3 quintile: 7 days after A level results day Placed 18 year old applicants: entry rate

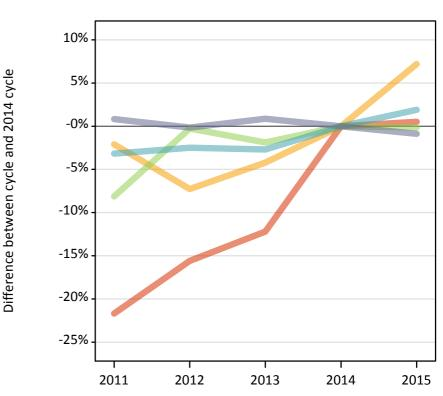
Applicant Status	POLAR3	2011	2012	2013	2014	2015
Placed	Quintile 1	12.7%	13.1%	14.1%	15.0%	15.4%
	Quintile 2	24.0%	20.8%	22.9%	24.6%	21.5%
	Quintile 3	27.7%	27.4%	29.8%	30.1%	29.4%
	Quintile 4	36.3%	33.6%	37.0%	36.6%	35.3%
	Quintile 5	47.0%	44.5%	48.3%	46.0%	44.7%

P.12 Placed 18 year old applicants from Northern Ireland by POLAR3 quintile: 7 days after A level results day Placed 18 year old applicants: entry rate (indexed to 100 = Quintile 1)

Applicant Status	POLAR3	2011	2012	2013	2014	2015
Placed	Quintile 1	100	100	100	100	100
	Quintile 2	189	159	162	164	140
	Quintile 3	219	210	212	201	192
	Quintile 4	286	256	263	244	230
	Quintile 5	371	340	343	307	291

P.13 Placed 18 year old applicants from Scotland by POLAR3 quintile: 7 days after A level results day Placed 18 year old applicants: change relative to 2014 cycle totals





P.14 Placed 18 year old applicants from Scotland by POLAR3 quintile: 7 days after A level results day

Applicant Status	POLAR3	2011	2012	2013	2014	2015
Placed	Quintile 1	460	500	520	590	590
	Quintile 2	1,350	1,280	1,320	1,380	1,470
	Quintile 3	2,000	2,170	2,140	2,180	2,180
	Quintile 4	3,260	3,280	3,270	3,370	3,430
	Quintile 5	6,790	6,720	6,790	6,730	6,670

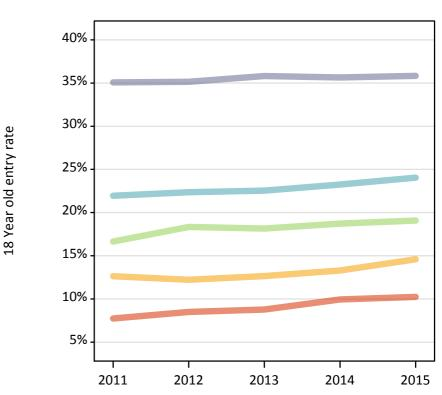
P.15 Placed 18 year old applicants from Scotland by POLAR3 quintile: 7 days after A level results day

Placed 18 year old applicants: change relative to 2014 cycle totals

Applicant Status	POLAR3	2011	2012	2013	2014	2015
Placed	Quintile 1	-22%	-16%	-12%	0%	1%
	Quintile 2	-2%	-7%	-4%	0%	7%
	Quintile 3	-8%	-0%	-2%	0%	-0%
	Quintile 4	-3%	-2%	-3%	0%	2%
	Quintile 5	1%	-0%	1%	0%	-1%

P.16 Placed 18 year old applicants from Scotland by POLAR3 quintile: 7 days after A level results day Placed 18 year old applicants: entry rate





P.17 Placed 18 year old applicants from Scotland by POLAR3 quintile: 7 days after A level results day Placed 18 year old applicants: entry rate

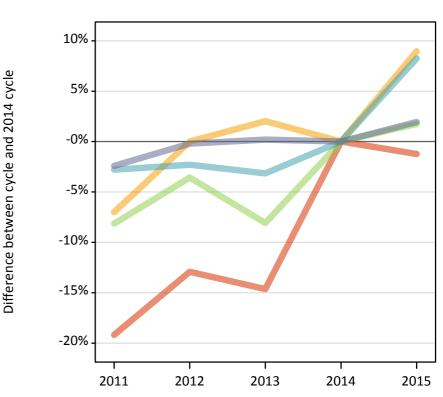
Applicant Status	POLAR3	2011	2012	2013	2014	2015
Placed	Quintile 1	7.7%	8.5%	8.8%	9.9%	10.2%
	Quintile 2	12.6%	12.2%	12.6%	13.3%	14.6%
	Quintile 3	16.6%	18.3%	18.1%	18.7%	19.1%
	Quintile 4	22.0%	22.4%	22.5%	23.2%	24.0%
	Quintile 5	35.1%	35.1%	35.8%	35.7%	35.8%

P.18 Placed 18 year old applicants from Scotland by POLAR3 quintile: 7 days after A level results day

Applicant Status	POLAR3	2011	2012	2013	2014	2015
Placed	Quintile 1	100	100	100	100	100
	Quintile 2	163	144	144	134	143
	Quintile 3	215	215	207	188	186
	Quintile 4	284	263	257	234	235
	Quintile 5	453	413	408	359	350

P.19 Placed 18 year old applicants from Wales by POLAR3 quintile: 7 days after A level results day Placed 18 year old applicants: change relative to 2014 cycle totals





P.20 Placed 18 year old applicants from Wales by POLAR3 quintile: 7 days after A level results day

Applicant Status	POLAR3	2011	2012	2013	2014	2015
Placed	Quintile 1	1,180	1,270	1,240	1,460	1,440
	Quintile 2	1,790	1,930	1,970	1,930	2,100
	Quintile 3	1,570	1,650	1,570	1,710	1,740
	Quintile 4	2,120	2,130	2,110	2,180	2,360
	Quintile 5	2,550	2,610	2,620	2,610	2,660

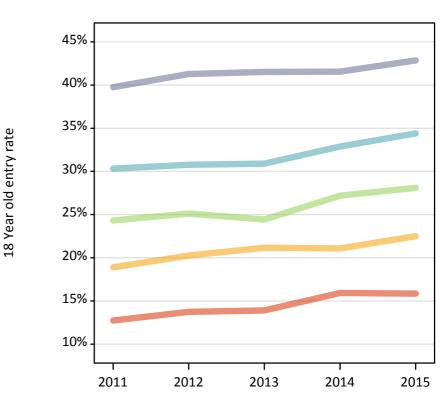
P.21 Placed 18 year old applicants from Wales by POLAR3 quintile: 7 days after A level results day

Placed 18 year old applicants: change relative to 2014 cycle totals

Applicant Status	POLAR3	2011	2012	2013	2014	2015
Placed	Quintile 1	-19%	-13%	-15%	0%	-1%
	Quintile 2	-7%	0%	2%	0%	9%
	Quintile 3	-8%	-4%	-8%	0%	2%
	Quintile 4	-3%	-2%	-3%	0%	8%
	Quintile 5	-2%	-0%	0%	0%	2%

P.22 Placed 18 year old applicants from Wales by POLAR3 quintile: 7 days after A level results day Placed 18 year old applicants: entry rate





P.23 Placed 18 year old applicants from Wales by POLAR3 quintile: 7 days after A level results day Placed 18 year old applicants: entry rate

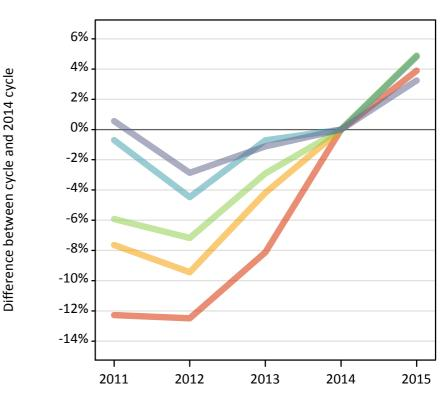
Applicant Status	POLAR3	2011	2012	2013	2014	2015
Placed	Quintile 1	12.7%	13.7%	13.9%	15.9%	15.8%
	Quintile 2	18.9%	20.3%	21.2%	21.1%	22.5%
	Quintile 3	24.3%	25.1%	24.4%	27.2%	28.1%
	Quintile 4	30.3%	30.8%	30.9%	32.9%	34.4%
	Quintile 5	39.8%	41.3%	41.5%	41.6%	42.8%

P.24 Placed 18 year old applicants from Wales by POLAR3 quintile: 7 days after A level results day

Applicant Status	POLAR3	2011	2012	2013	2014	2015
Placed	Quintile 1	100	100	100	100	100
	Quintile 2	148	148	152	132	142
	Quintile 3	191	183	176	171	177
	Quintile 4	238	224	222	206	217
	Quintile 5	312	301	299	261	270

P.25 Placed 18 year old applicants from the UK by POLAR3 quintile: 7 days after A level results day Placed 18 year old applicants: change relative to 2014 cycle totals





P.26 Placed 18 year old applicants from the UK by POLAR3 quintile: 7 days after A level results day

Applicant Status	POLAR3	2011	2012	2013	2014	2015
Placed	Quintile 1	20,310	20,260	21,270	23,150	24,050
	Quintile 2	30,620	30,030	31,770	33,160	34,770
	Quintile 3	39,450	38,920	40,710	41,930	43,990
	Quintile 4	50,790	48,870	50,790	51,150	53,620
	Quintile 5	70,680	68,280	69,510	70,290	72,570

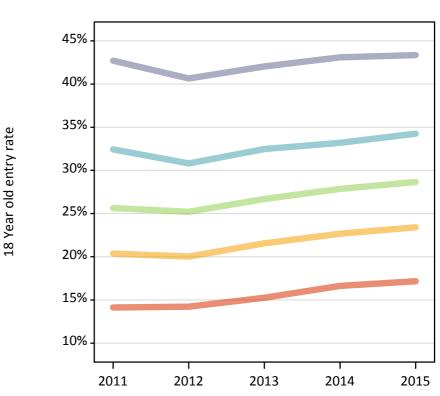
P.27 Placed 18 year old applicants from the UK by POLAR3 quintile: 7 days after A level results day

Placed 18 year old applicants: change relative to 2014 cycle totals

Applicant Status	POLAR3	2011	2012	2013	2014	2015
Placed	Quintile 1	-12%	-12%	-8%	0%	4%
	Quintile 2	-8%	-9%	-4%	0%	5%
	Quintile 3	-6%	-7%	-3%	0%	5%
	Quintile 4	-1%	-4%	-1%	0%	5%
	Quintile 5	1%	-3%	-1%	0%	3%

P.28 Placed 18 year old applicants from the UK by POLAR3 quintile: 7 days after A level results day Placed 18 year old applicants: entry rate





P.29 Placed 18 year old applicants from the UK by POLAR3 quintile: 7 days after A level results day Placed 18 year old applicants: entry rate

Applicant Status	POLAR3	2011	2012	2013	2014	2015
Placed	Quintile 1	14.1%	14.2%	15.3%	16.6%	17.2%
	Quintile 2	20.4%	20.0%	21.6%	22.7%	23.4%
	Quintile 3	25.6%	25.2%	26.7%	27.9%	28.6%
	Quintile 4	32.4%	30.8%	32.5%	33.2%	34.3%
	Quintile 5	42.7%	40.6%	42.0%	43.1%	43.4%

P.30 Placed 18 year old applicants from the UK by POLAR3 quintile: 7 days after A level results day

Applicant Status	POLAR3	2011	2012	2013	2014	2015
Placed	Quintile 1	100	100	100	100	100
	Quintile 2	144	141	141	136	136
	Quintile 3	181	177	175	167	167
	Quintile 4	230	217	213	200	200
	Quintile 5	302	286	275	259	253