

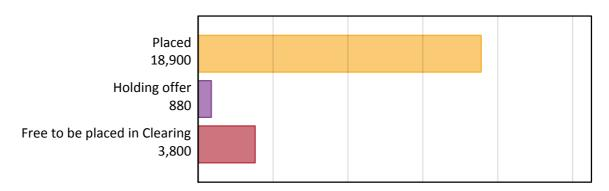
# **Daily Clearing Analysis: Overview**

## Analysis at 00:05 on Monday 24 August 2015 (11 days after A level results day - No Scot.X1)

### AX.1 Applicants by type and status from Wales, 2015 cycle

| Applicant type     | Status                        | 2015   |
|--------------------|-------------------------------|--------|
| Main scheme        | Placed (Clearing)             | 1,200  |
|                    | Placed (Adjustment)           | 30     |
|                    | Placed (Firm)                 | 15,750 |
|                    | Placed (Insurance)            | 1,140  |
|                    | Placed (Other)                | 480    |
|                    | Holding offer                 | 880    |
|                    | Free to be placed in Clearing | 3,800  |
| Direct to Clearing | Placed (Direct to Clearing)   | 300    |
|                    | Other (Direct to Clearing)    | 290    |
| All applicants     | Placed                        | 18,900 |

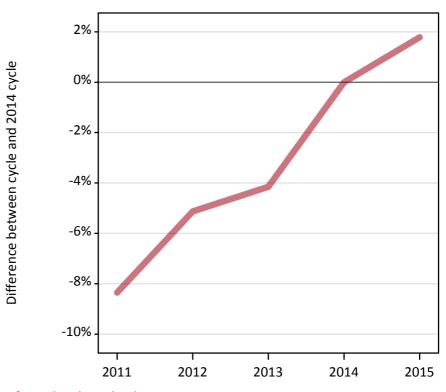
### AX.2 Summary of applicants who are placed, holding offers or free to be placed in Clearing (Wales)



### AX.3 All placed applicants from Wales: 11 days after A level results day

All placed applicants: difference between cycle and 2014 cycle

Placed



## AX.4 All placed applicants from Wales: 11 days after A level results day

All placed applicants: applicants at 11 days after A level results day

| Applicant type | Status | 2011   | 2012   | 2013   | 2014   | 2015   |
|----------------|--------|--------|--------|--------|--------|--------|
| All applicants | Placed | 17,020 | 17,610 | 17,800 | 18,570 | 18,900 |

### AX.5 All placed applicants from Wales: 11 days after A level results day

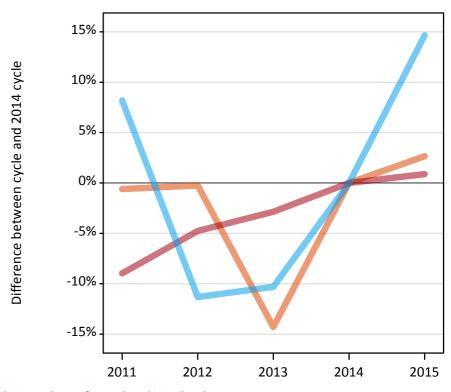
All placed applicants: difference between cycle and 2014 cycle

| Applicant type | Status | 2011 | 2012 | 2013 | 2014 | 2015 |
|----------------|--------|------|------|------|------|------|
| All applicants | Placed | -8%  | -5%  | -4%  | 0%   | 2%   |

### AX.6 Placed main scheme applicants from Wales: 11 days after A level results day

Selected placed routes: difference between cycle and 2014 cycle

Placed (Clearing)
Placed (Firm)
Placed (Insurance)



AX.7 Placed main scheme applicants from Wales: 11 days after A level results day
All Main scheme placed routes (excluding Adjustment): applicants at 11 days after A level results day

| Applicant type | Status             | 2011   | 2012   | 2013   | 2014   | 2015   |
|----------------|--------------------|--------|--------|--------|--------|--------|
| Main scheme    | Placed (Clearing)  | 1,160  | 1,170  | 1,000  | 1,170  | 1,200  |
|                | Placed (Firm)      | 14,220 | 14,870 | 15,170 | 15,620 | 15,750 |
|                | Placed (Insurance) | 1,070  | 880    | 890    | 990    | 1,140  |
|                | Placed (Other)     | 390    | 370    | 410    | 480    | 480    |

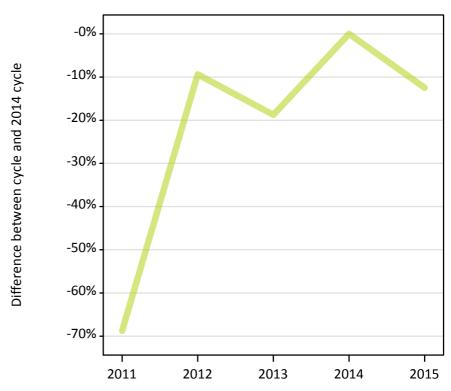
# **AX.8 Placed main scheme applicants from Wales: 11 days after A level results day** Selected placed routes: difference between cycle and 2014 cycle

| Applicant type | Status             | 2011 | 2012 | 2013 | 2014 | 2015 |
|----------------|--------------------|------|------|------|------|------|
| Main scheme    | Placed (Clearing)  | -1%  | -0%  | -14% | 0%   | 3%   |
|                | Placed (Firm)      | -9%  | -5%  | -3%  | 0%   | 1%   |
|                | Placed (Insurance) | 8%   | -11% | -10% | 0%   | 15%  |

### AX.9 Main scheme applicants placed through adjustment: 11 days after A level results day

Placed through adjustment: difference between cycle and 2014 cycle

Placed (Adjustment)



**AX.10 Main scheme applicants placed through adjustment: 11 days after A level results day** Placed through adjustment: applicants at 11 days after A level results day

| Applicant type | Status              | 2011 | 2012 | 2013 | 2014 | 2015 |
|----------------|---------------------|------|------|------|------|------|
| Main scheme    | Placed (Adjustment) | 10   | 30   | 30   | 30   | 30   |

## AX.11 Main scheme applicants placed through adjustment: 11 days after A level results day

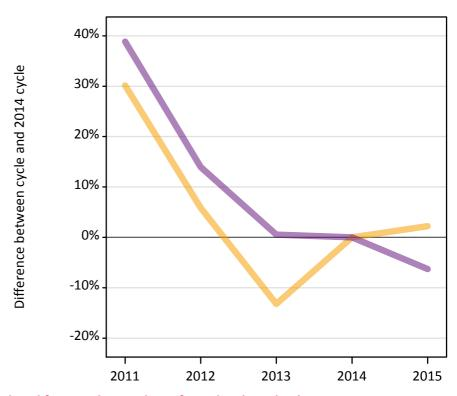
Placed through adjustment: difference between cycle and 2014 cycle

| Applicant type Status           | 2011 | 2012 | 2013 | 2014 | 2015 |
|---------------------------------|------|------|------|------|------|
| Main scheme Placed (Adjustment) | -69% | -9%  | -19% | 0%   | -13% |

### AX.12 Main scheme applicants not currently placed from Wales: 11 days after A level results day

Applicants in unplaced states: difference between cycle and 2014 cycle

Holding offer
Free to be placed in Clearing



**AX.13 Main scheme applicants not currently placed from Wales: 11 days after A level results day** Applicants in unplaced states: applicants at 11 days after A level results day

| Applicant type | Status                        | 2011  | 2012  | 2013  | 2014  | 2015  |
|----------------|-------------------------------|-------|-------|-------|-------|-------|
| Main scheme    | Holding offer                 | 1,110 | 910   | 740   | 860   | 880   |
|                | Free to be placed in Clearing | 5,630 | 4,620 | 4,080 | 4,060 | 3,800 |

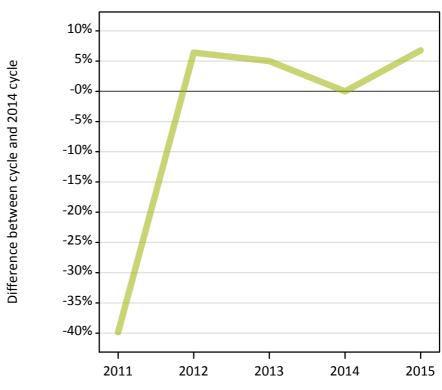
# **AX.14 Main scheme applicants not currently placed from Wales: 11 days after A level results day** Applicants in unplaced states: difference between cycle and 2014 cycle

| Applicant type | Status                        | 2011 | 2012 | 2013 | 2014 | 2015 |
|----------------|-------------------------------|------|------|------|------|------|
| Main scheme    | Holding offer                 | 30%  | 6%   | -13% | 0%   | 2%   |
|                | Free to be placed in Clearing | 39%  | 14%  | 1%   | 0%   | -6%  |

### AX.15 Direct to Clearing applicants from Wales: 11 days after A level results day

Placed (Direct to Clearing): difference between cycle and 2014 cycle

Placed (Direct to Clearing)



## **AX.16 Direct to Clearing applicants from Wales: 11 days after A level results day** Direct to Clearing 11 days after A level results day

| Applicant type     | Status                      | 2011 | 2012 | 2013 | 2014 | 2015 |
|--------------------|-----------------------------|------|------|------|------|------|
| Direct to Clearing | Placed (Direct to Clearing) | 170  | 300  | 300  | 280  | 300  |
|                    | Other (Direct to Clearing)  | 220  | 220  | 230  | 270  | 290  |

### AX.17 Direct to Clearing applicants from Wales: 11 days after A level results day

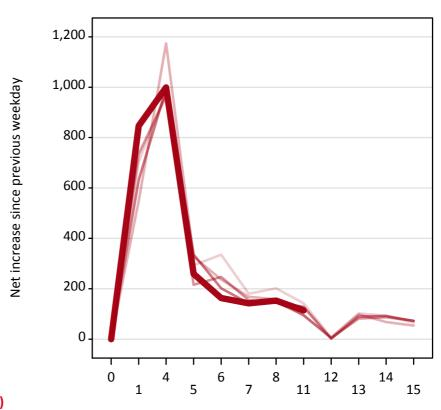
Placed (Direct to Clearing): difference between cycle and 2014 cycle

| Applicant type Status          | 2011                  | 2012 | 2013 | 2014 | 2015 |
|--------------------------------|-----------------------|------|------|------|------|
| Direct to Clearing Placed (Dir | ect to Clearing) -40% | 6%   | 5%   | 0%   | 7%   |

### AX.18 All Placed: Daily net change (from Wales)

Net increase since previous weekday (2015 cycle up to 11 days after A level results day)





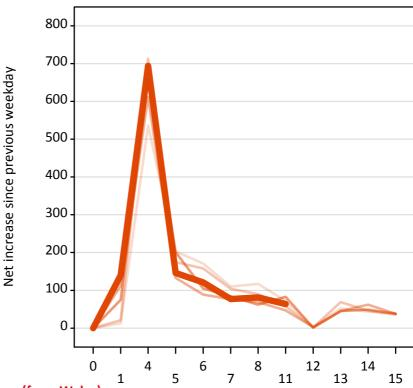
AX.19 All Placed: Daily net change (from Wales)

| Applicant status, days since A level results day |    | 2011 | 2012  | 2013 | 2014  | 2015  |
|--|----|------|-------|------|-------|-------|
| All Placed                                       | 0  | 0    | 0     | 0    | 0     | 0     |
|  | 1  | 700  | 550   | 730  | 630   | 850   |
|  | 4  | 980  | 1,170 | 970  | 1,000 | 1,000 |
|  | 5  | 290  | 330   | 220  | 340   | 260   |
|  | 6  | 340  | 240   | 250  | 200   | 160   |
|  | 7  | 180  | 170   | 160  | 140   | 140   |
|  | 8  | 200  | 160   | 150  | 150   | 150   |
|  | 11 | 140  | 90    | 100  | 130   | 110   |
|  | 12 | 10   | 10    | 0    | 0     |       |
|  | 13 | 100  | 100   | 80   | 90    |       |
|  | 14 | 90   | 70    | 90   | 90    |       |
|  | 15 | 70   | 50    | 70   | 70    |       |

### AX.20 Placed through Clearing only: Daily net change (from Wales)

Net increase since previous weekday (2015 cycle up to 11 days after A level results day)





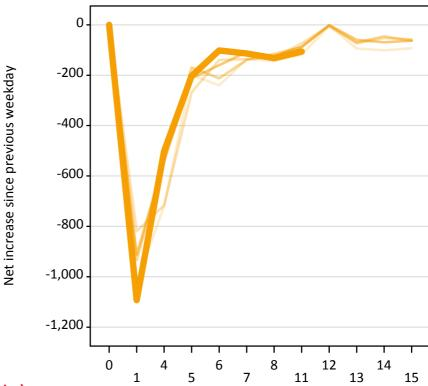
AX.21 Placed through Clearing only: Daily net change (from Wales)

| Applicant status, days since A level results day |    | 2011 | 2012 | 2013 | 2014 | 2015 |
|--|----|------|------|------|------|------|
| Placed through Clearing only                     | 0  | 0    | 0    | 0    | 0    | 0    |
|  | 1  | 10   | 20   | 110  | 80   | 140  |
|  | 4  | 540  | 710  | 610  | 660  | 690  |
|  | 5  | 200  | 180  | 130  | 200  | 150  |
|  | 6  | 170  | 160  | 90   | 110  | 120  |
|  | 7  | 110  | 100  | 80   | 80   | 80   |
|  | 8  | 120  | 90   | 70   | 60   | 80   |
|  | 11 | 70   | 60   | 50   | 80   | 60   |
|  | 12 | 0    | 0    | 0    | 0    |      |
|  | 13 | 50   | 70   | 50   | 50   |      |
|  | 14 | 40   | 50   | 60   | 50   |      |
|  | 15 | 40   | 40   | 40   | 40   |      |

### **AX.22 Holding Offer: Daily net change (from Wales)**

Net increase since previous weekday (2015 cycle up to 11 days after A level results day)





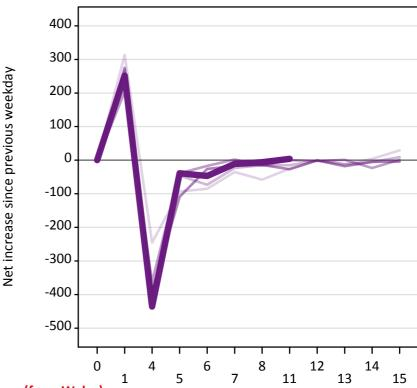
**AX.23 Holding Offer: Daily net change (from Wales)** 

| Applicant status, days since A level results day |    | 2011   | 2012 | 2013 | 2014 | 2015   |
|--|----|--------|------|------|------|--------|
| Holding Offer                                    | 0  | 0      | 0    | 0    | 0    | 0      |
|  | 1  | -1,020 | -820 | -930 | -910 | -1,090 |
|  | 4  | -720   | -720 | -540 | -540 | -500   |
|  | 5  | -200   | -270 | -170 | -210 | -200   |
|  | 6  | -240   | -140 | -210 | -160 | -100   |
|  | 7  | -140   | -140 | -140 | -110 | -110   |
|  | 8  | -140   | -130 | -120 | -120 | -130   |
|  | 11 | -120   | -70  | -90  | -90  | -110   |
|  | 12 | 0      | 0    | 0    | 0    |        |
|  | 13 | -90    | -70  | -70  | -60  |        |
|  | 14 | -100   | -50  | -50  | -70  |        |
|  | 15 | -90    | -60  | -60  | -60  |        |

### AX.24 Free to be placed in Clearing: Daily net change (from Wales)

Net increase since previous weekday (2015 cycle up to 11 days after A level results day)





AX.25 Free to be placed in Clearing: Daily net change (from Wales)

| Applicant status, days since A level results day |    | 2011 | 2012 | 2013 | 2014 | 2015 |
|--|----|------|------|------|------|------|
| Free to be placed in Clearing                    | 0  | 0    | 0    | 0    | 0    | 0    |
|  | 1  | 310  | 270  | 200  | 280  | 250  |
|  | 4  | -250 | -400 | -360 | -390 | -440 |
|  | 5  | -90  | -50  | -40  | -110 | -40  |
|  | 6  | -90  | -70  | -20  | -30  | -50  |
|  | 7  | -40  | -20  | 0    | -20  | -10  |
|  | 8  | -60  | -20  | -20  | -10  | -10  |
|  | 11 | -30  | -20  | 0    | -30  | 0    |
|  | 12 | 0    | 0    | 0    | 0    |      |
|  | 13 | -10  | -10  | 0    | -20  |      |
|  | 14 | 0    | -10  | -20  | -10  |      |
|  | 15 | 30   | 10   | 0    | 0    |      |