

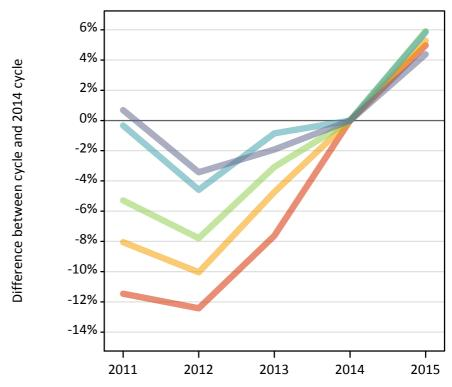
Daily Clearing Analysis: POLAR3

Analysis at 00:05 on Tuesday 25 August 2015 (12 days after A level results day - No Scot.X1)

PX.1 Placed 18 year old applicants from England by POLAR3 quintile: 12 days after A level results day

Placed 18 year old applicants: change relative to 2014 cycle totals

Quintile 1
Quintile 2
Quintile 3
Quintile 4
Quintile 5



PX.2 Placed 18 year old applicants from England by POLAR3 quintile: 12 days after A level results day

Applicant Status	POLAR3	2011	2012	2013	2014	2015
Placed	Quintile 1	18,510	18,310	19,310	20,910	21,950
	Quintile 2	27,050	26,460	28,020	29,410	30,970
	Quintile 3	35,290	34,360	36,110	37,260	39,460
	Quintile 4	43,420	41,570	43,200	43,570	46,110
	Quintile 5	58,530	56,140	57,020	58,140	60,680

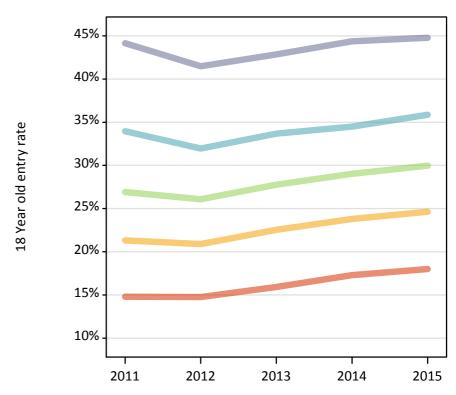
PX.3 Placed 18 year old applicants from England by POLAR3 quintile: 12 days after A level results day Placed 18 year old applicants: change relative to 2014 cycle totals

Applicant Status	POLAR3	2011	2012	2013	2014	2015
Placed	Quintile 1	-11%	-12%	-8%	0%	5%
	Quintile 2	-8%	-10%	-5%	0%	5%
	Quintile 3	-5%	-8%	-3%	0%	6%
	Quintile 4	-0%	-5%	-1%	0%	6%
	Quintile 5	1%	-3%	-2%	0%	4%

PX.4 Placed 18 year old applicants from England by POLAR3 quintile: 12 days after A level results day

Placed 18 year old applicants: entry rate





PX.5 Placed 18 year old applicants from England by POLAR3 quintile: 12 days after A level results day Placed 18 year old applicants: entry rate

Applicant Status	POLAR3	2011	2012	2013	2014	2015
Placed	Quintile 1	14.8%	14.8%	15.9%	17.3%	18.0%
	Quintile 2	21.3%	20.9%	22.5%	23.8%	24.6%
	Quintile 3	26.9%	26.1%	27.8%	29.0%	30.0%
	Quintile 4	34.0%	31.9%	33.7%	34.5%	35.9%
	Quintile 5	44.1%	41.5%	42.8%	44.4%	44.8%

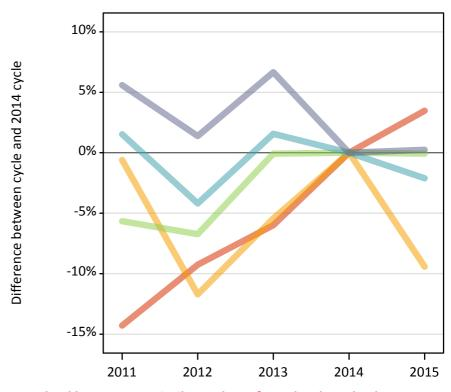
PX.6 Placed 18 year old applicants from England by POLAR3 quintile: 12 days after A level results day Placed 18 year old applicants: entry rate (indexed to 100 = Quintile 1)

Applicant Status	POLAR3	2011	2012	2013	2014	2015
Placed	Quintile 1	100	100	100	100	100
	Quintile 2	144	142	141	138	137
	Quintile 3	182	177	174	168	167
	Quintile 4	230	216	211	199	199
	Quintile 5	298	281	269	256	249

PX.7 Placed 18 year old applicants from Northern Ireland by POLAR3 quintile: 12 days after A level results day

Placed 18 year old applicants: change relative to 2014 cycle totals






PX.8 Placed 18 year old applicants from Northern Ireland by POLAR3 quintile: 12 days after A level results day

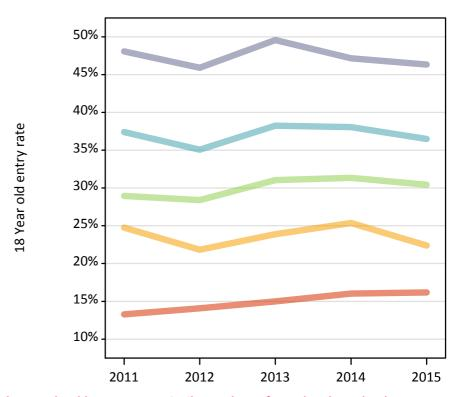
Applicant Status	POLAR3	2011	2012	2013	2014	2015
Placed	Quintile 1	440	470	490	520	540
	Quintile 2	820	730	780	830	750
	Quintile 3	1,230	1,220	1,310	1,310	1,310
	Quintile 4	2,590	2,450	2,590	2,550	2,500
	Quintile 5	3,440	3,300	3,470	3,250	3,260

PX.9 Placed 18 year old applicants from Northern Ireland by POLAR3 quintile: 12 days after A level results day Placed 18 year old applicants: change relative to 2014 cycle totals

Applicant Status	POLAR3	2011	2012	2013	2014	2015
Placed	Quintile 1	-14%	-9%	-6%	0%	3%
	Quintile 2	-1%	-12%	-5%	0%	-9%
	Quintile 3	-6%	-7%	-0%	0%	-0%
	Quintile 4	2%	-4%	2%	0%	-2%
	Quintile 5	6%	1%	7%	0%	0%

PX.10 Placed 18 year old applicants from Northern Ireland by POLAR3 quintile: 12 days after A level results day Placed 18 year old applicants: entry rate





PX.11 Placed 18 year old applicants from Northern Ireland by POLAR3 quintile: 12 days after A level results day Placed 18 year old applicants: entry rate


Applicant Status	POLAR3	2011	2012	2013	2014	2015
Placed	Quintile 1	13.3%	14.1%	15.0%	16.0%	16.2%
	Quintile 2	24.8%	21.8%	23.9%	25.4%	22.4%
	Quintile 3	28.9%	28.4%	31.0%	31.3%	30.4%
	Quintile 4	37.4%	35.1%	38.2%	38.0%	36.5%
	Quintile 5	48.1%	45.9%	49.6%	47.2%	46.3%

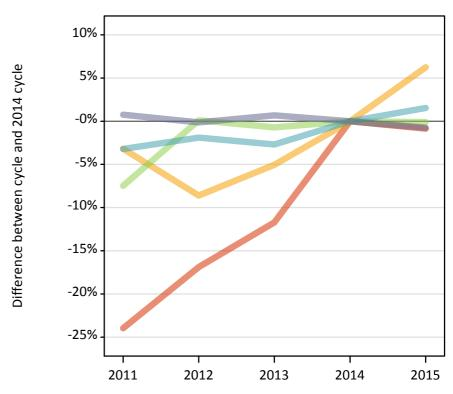
PX.12 Placed 18 year old applicants from Northern Ireland by POLAR3 quintile: 12 days after A level results day Placed 18 year old applicants: entry rate (indexed to 100 = Quintile 1)

Applicant Status	POLAR3	2011	2012	2013	2014	2015
Placed	Quintile 1	100	100	100	100	100
	Quintile 2	187	155	159	158	138
	Quintile 3	218	202	207	196	188
	Quintile 4	282	249	255	237	226
	Quintile 5	362	326	331	294	287

PX.13 Placed 18 year old applicants from Scotland by POLAR3 quintile: 12 days after A level results day

Placed 18 year old applicants: change relative to 2014 cycle totals





PX.14 Placed 18 year old applicants from Scotland by POLAR3 quintile: 12 days after A level results day

Applicant Status	POLAR3	2011	2012	2013	2014	2015
Placed	Quintile 1	440	480	510	580	580
	Quintile 2	1,310	1,230	1,280	1,350	1,430
	Quintile 3	1,960	2,120	2,100	2,120	2,110
	Quintile 4	3,170	3,210	3,190	3,280	3,330
	Quintile 5	6,630	6,570	6,630	6,580	6,530

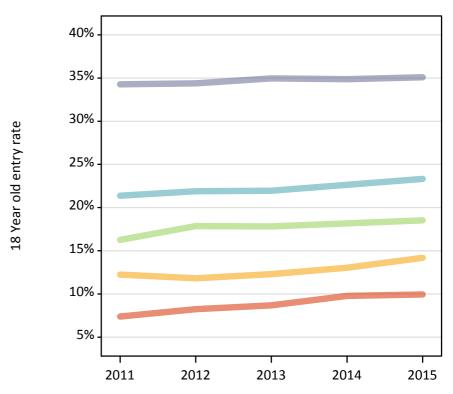
PX.15 Placed 18 year old applicants from Scotland by POLAR3 quintile: 12 days after A level results day Placed 18 year old applicants: change relative to 2014 cycle totals

Applicant Status	POLAR3	2011	2012	2013	2014	2015
Placed	Quintile 1	-24%	-17%	-12%	0%	-1%
	Quintile 2	-3%	-9%	-5%	0%	6%
	Quintile 3	-7%	0%	-1%	0%	-0%
	Quintile 4	-3%	-2%	-3%	0%	2%
	Quintile 5	1%	-0%	1%	0%	-1%

PX.16 Placed 18 year old applicants from Scotland by POLAR3 quintile: 12 days after A level results day

Placed 18 year old applicants: entry rate





PX.17 Placed 18 year old applicants from Scotland by POLAR3 quintile: 12 days after A level results day Placed 18 year old applicants: entry rate

Applicant Status	POLAR3	2011	2012	2013	2014	2015
Placed	Quintile 1	7.4%	8.2%	8.7%	9.8%	9.9%
	Quintile 2	12.2%	11.8%	12.3%	13.0%	14.2%
	Quintile 3	16.3%	17.8%	17.8%	18.2%	18.5%
	Quintile 4	21.4%	21.9%	22.0%	22.6%	23.3%
	Quintile 5	34.3%	34.4%	35.0%	34.9%	35.1%

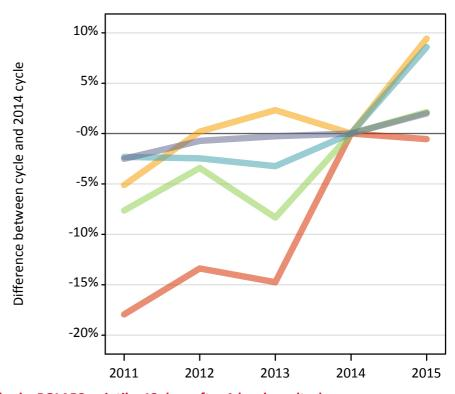
PX.18 Placed **18** year old applicants from Scotland by POLAR3 quintile: **12** days after A level results day Placed 18 year old applicants: entry rate (indexed to 100 = Quintile 1)

Applicant Status	POLAR3	2011	2012	2013	2014	2015
Placed	Quintile 1	100	100	100	100	100
	Quintile 2	166	144	142	133	143
	Quintile 3	220	217	205	186	186
	Quintile 4	289	266	253	231	235
	Quintile 5	464	418	403	357	353

PX.19 Placed 18 year old applicants from Wales by POLAR3 quintile: 12 days after A level results day

Placed 18 year old applicants: change relative to 2014 cycle totals





PX.20 Placed 18 year old applicants from Wales by POLAR3 quintile: 12 days after A level results day

Applicant Status	POLAR3	2011	2012	2013	2014	2015
Placed	Quintile 1	1,210	1,280	1,260	1,470	1,460
	Quintile 2	1,840	1,940	1,990	1,940	2,120
	Quintile 3	1,600	1,670	1,590	1,730	1,770
	Quintile 4	2,150	2,150	2,130	2,200	2,390
	Quintile 5	2,570	2,620	2,630	2,640	2,690

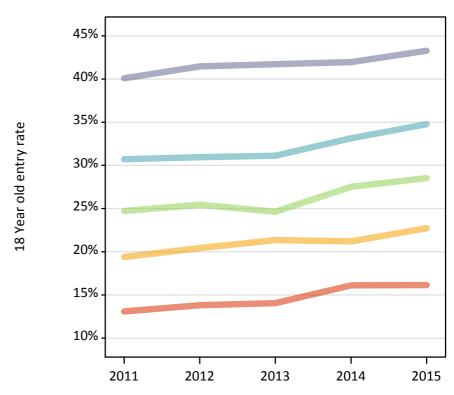
PX.21 Placed 18 year old applicants from Wales by POLAR3 quintile: 12 days after A level results day Placed 18 year old applicants: change relative to 2014 cycle totals

Applicant Status	POLAR3	2011	2012	2013	2014	2015
Placed	Quintile 1	-18%	-13%	-15%	0%	-1%
	Quintile 2	-5%	0%	2%	0%	9%
	Quintile 3	-8%	-3%	-8%	0%	2%
	Quintile 4	-2%	-2%	-3%	0%	9%
	Quintile 5	-3%	-1%	-0%	0%	2%

PX.22 Placed 18 year old applicants from Wales by POLAR3 quintile: 12 days after A level results day

Placed 18 year old applicants: entry rate





PX.23 Placed 18 year old applicants from Wales by POLAR3 quintile: 12 days after A level results day Placed 18 year old applicants: entry rate


Applicant Status	POLAR3	2011	2012	2013	2014	2015
Placed	Quintile 1	13.1%	13.8%	14.1%	16.1%	16.1%
	Quintile 2	19.4%	20.4%	21.4%	21.2%	22.7%
	Quintile 3	24.7%	25.4%	24.6%	27.5%	28.5%
	Quintile 4	30.7%	31.0%	31.1%	33.1%	34.8%
	Quintile 5	40.1%	41.5%	41.7%	42.0%	43.3%

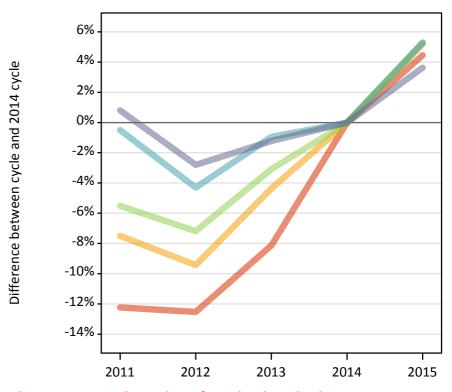
PX.24 Placed 18 year old applicants from Wales by POLAR3 quintile: 12 days after A level results day Placed 18 year old applicants: entry rate (indexed to 100 = Quintile 1)

Applicant Status	POLAR3	2011	2012	2013	2014	2015
Placed	Quintile 1	100	100	100	100	100
	Quintile 2	148	148	152	132	141
	Quintile 3	189	184	175	171	177
	Quintile 4	235	224	221	206	215
	Quintile 5	306	300	297	260	268

PX.25 Placed 18 year old applicants from the UK by POLAR3 quintile: 12 days after A level results day

Placed 18 year old applicants: change relative to 2014 cycle totals





PX.26 Placed 18 year old applicants from the UK by POLAR3 quintile: 12 days after A level results day


Applicant Status	POLAR3	2011	2012	2013	2014	2015
Placed	Quintile 1	20,610	20,540	21,570	23,480	24,520
	Quintile 2	31,020	30,370	32,070	33,530	35,270
	Quintile 3	40,070	39,360	41,100	42,410	44,650
	Quintile 4	51,330	49,370	51,110	51,590	54,330
	Quintile 5	71,170	68,630	69,750	70,610	73,170

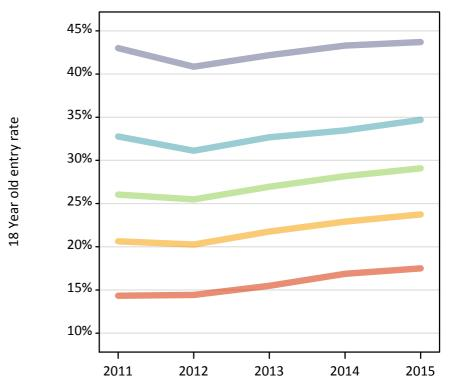
PX.27 Placed 18 year old applicants from the UK by POLAR3 quintile: 12 days after A level results day Placed 18 year old applicants: change relative to 2014 cycle totals

Applicant Status	POLAR3	2011	2012	2013	2014	2015
Placed	Quintile 1	-12%	-13%	-8%	0%	4%
	Quintile 2	-8%	-9%	-4%	0%	5%
	Quintile 3	-6%	-7%	-3%	0%	5%
	Quintile 4	-1%	-4%	-1%	0%	5%
	Quintile 5	1%	-3%	-1%	0%	4%

PX.28 Placed 18 year old applicants from the UK by POLAR3 quintile: 12 days after A level results day

Placed 18 year old applicants: entry rate





PX.29 Placed 18 year old applicants from the UK by POLAR3 quintile: 12 days after A level results day Placed 18 year old applicants: entry rate

Applicant Status	POLAR3	2011	2012	2013	2014	2015
Placed	Quintile 1	14.3%	14.4%	15.5%	16.9%	17.5%
	Quintile 2	20.6%	20.3%	21.8%	22.9%	23.7%
	Quintile 3	26.0%	25.5%	27.0%	28.2%	29.1%
	Quintile 4	32.8%	31.1%	32.7%	33.5%	34.7%
	Quintile 5	43.0%	40.9%	42.2%	43.3%	43.7%

PX.30 Placed 18 year old applicants from the UK by POLAR3 quintile: 12 days after A level results day Placed 18 year old applicants: entry rate (indexed to 100 = Quintile 1)

Applicant Status	POLAR3	2011	2012	2013	2014	2015
Placed	Quintile 1	100	100	100	100	100
	Quintile 2	144	140	141	136	136
	Quintile 3	182	177	174	167	166
	Quintile 4	229	216	211	198	198
	Quintile 5	300	283	273	257	250