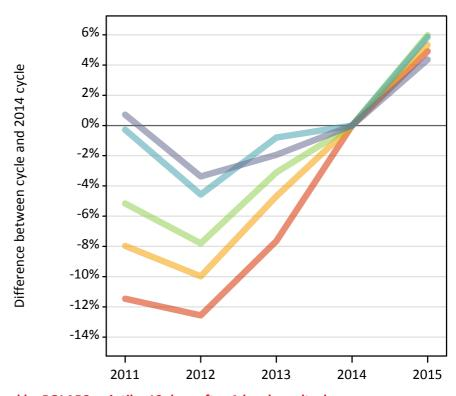


Daily Clearing Analysis: POLAR3

Analysis at 00:05 on Wednesday 26 August 2015 (13 days after A level results day - No Scot.X1) PX.1 Placed 18 year old applicants from England by POLAR3 quintile: 13 days after A level results day

Placed 18 year old applicants: change relative to 2014 cycle totals





PX.2 Placed 18 year old applicants from England by POLAR3 quintile: 13 days after A level results day

Applicant Status	POLAR3	2011	2012	2013	2014	2015
Placed	Quintile 1	18,580	18,350	19,380	20,980	22,010
	Quintile 2	27,130	26,540	28,100	29,480	31,050
	Quintile 3	35,420	34,430	36,190	37,350	39,580
	Quintile 4	43,510	41,630	43,280	43,630	46,180
	Quintile 5	58,620	56,250	57,070	58,210	60,740

PX.3 Placed 18 year old applicants from England by POLAR3 quintile: 13 days after A level results day

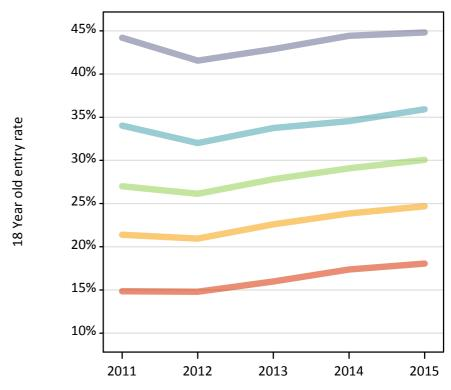
Placed 18 year old applicants: change relative to 2014 cycle totals

Applicant Status	POLAR3	2011	2012	2013	2014	2015
Placed	Quintile 1	-11%	-13%	-8%	0%	5%
	Quintile 2	-8%	-10%	-5%	0%	5%
	Quintile 3	-5%	-8%	-3%	0%	6%
	Quintile 4	-0%	-5%	-1%	0%	6%
	Quintile 5	1%	-3%	-2%	0%	4%

PX.4 Placed 18 year old applicants from England by POLAR3 quintile: 13 days after A level results day

Placed 18 year old applicants: entry rate





PX.5 Placed 18 year old applicants from England by POLAR3 quintile: 13 days after A level results day Placed 18 year old applicants: entry rate


Applicant Status	POLAR3	2011	2012	2013	2014	2015
Placed	Quintile 1	14.8%	14.8%	16.0%	17.4%	18.1%
	Quintile 2	21.4%	21.0%	22.6%	23.9%	24.7%
	Quintile 3	27.0%	26.1%	27.8%	29.1%	30.1%
	Quintile 4	34.0%	32.0%	33.7%	34.5%	35.9%
	Quintile 5	44.2%	41.5%	42.9%	44.4%	44.8%

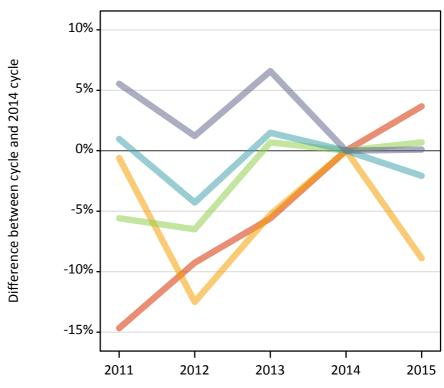
PX.6 Placed 18 year old applicants from England by POLAR3 quintile: 13 days after A level results day Placed 18 year old applicants: entry rate (indexed to 100 = Quintile 1)

Applicant Status	POLAR3	2011	2012	2013	2014	2015
Placed	Quintile 1	100	100	100	100	100
	Quintile 2	144	142	141	137	137
	Quintile 3	182	177	174	168	167
	Quintile 4	229	216	211	199	199
	Quintile 5	298	281	268	256	248

PX.7 Placed 18 year old applicants from Northern Ireland by POLAR3 quintile: 13 days after A level results day

Placed 18 year old applicants: change relative to 2014 cycle totals





PX.8 Placed 18 year old applicants from Northern Ireland by POLAR3 quintile: 13 days after A level results day

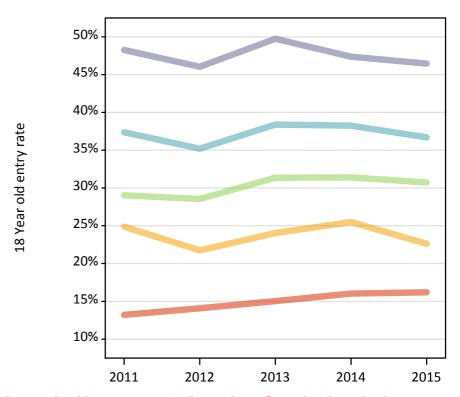
Applicant Status	POLAR3	2011	2012	2013	2014	2015
Placed	Quintile 1	440	470	490	520	540
	Quintile 2	830	730	790	830	760
	Quintile 3	1,240	1,220	1,320	1,310	1,320
	Quintile 4	2,590	2,460	2,600	2,570	2,510
	Quintile 5	3,450	3,310	3,480	3,270	3,270

PX.9 Placed 18 year old applicants from Northern Ireland by POLAR3 quintile: 13 days after A level results day Placed 18 year old applicants: change relative to 2014 cycle totals

Applicant Status	POLAR3	2011	2012	2013	2014	2015
Placed	Quintile 1	-15%	-9%	-6%	0%	4%
	Quintile 2	-1%	-13%	-5%	0%	-9%
	Quintile 3	-6%	-6%	1%	0%	1%
	Quintile 4	1%	-4%	1%	0%	-2%
	Quintile 5	6%	1%	7%	0%	0%

PX.10 Placed 18 year old applicants from Northern Ireland by POLAR3 quintile: 13 days after A level results day Placed 18 year old applicants: entry rate





PX.11 Placed 18 year old applicants from Northern Ireland by POLAR3 quintile: 13 days after A level results day Placed 18 year old applicants: entry rate

Applicant Status	POLAR3	2011	2012	2013	2014	2015
Placed	Quintile 1	13.2%	14.1%	15.0%	16.0%	16.2%
	Quintile 2	24.9%	21.7%	24.0%	25.5%	22.6%
	Quintile 3	29.0%	28.5%	31.4%	31.4%	30.7%
	Quintile 4	37.4%	35.2%	38.4%	38.2%	36.7%
	Quintile 5	48.3%	46.0%	49.7%	47.4%	46.5%

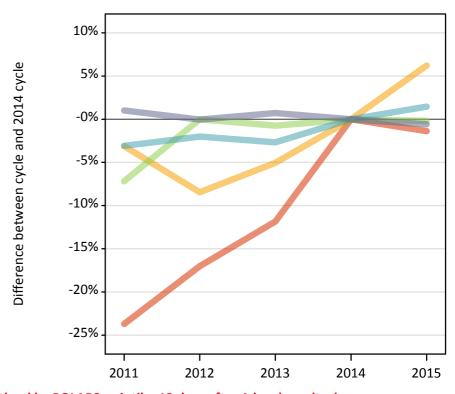
PX.12 Placed 18 year old applicants from Northern Ireland by POLAR3 quintile: 13 days after A level results day Placed 18 year old applicants: entry rate (indexed to 100 = Quintile 1)

Applicant Status	POLAR3	2011	2012	2013	2014	2015
Placed	Quintile 1	100	100	100	100	100
	Quintile 2	188	154	160	159	140
	Quintile 3	220	203	208	196	190
	Quintile 4	283	250	255	239	226
	Quintile 5	365	327	331	296	287

PX.13 Placed 18 year old applicants from Scotland by POLAR3 quintile: 13 days after A level results day

Placed 18 year old applicants: change relative to 2014 cycle totals





PX.14 Placed 18 year old applicants from Scotland by POLAR3 quintile: 13 days after A level results day


Applicant Status	POLAR3	2011	2012	2013	2014	2015
Placed	Quintile 1	440	480	510	580	570
	Quintile 2	1,310	1,240	1,280	1,350	1,430
	Quintile 3	1,970	2,120	2,100	2,120	2,110
	Quintile 4	3,180	3,210	3,190	3,280	3,330
	Quintile 5	6,640	6,570	6,620	6,580	6,540

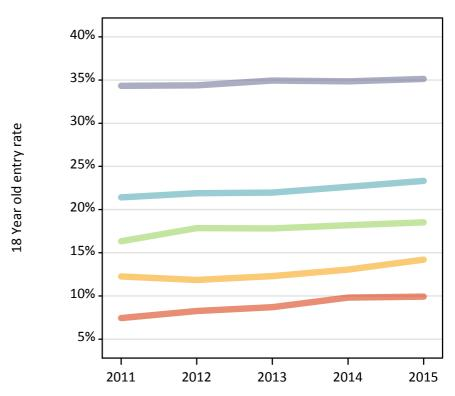
PX.15 Placed 18 year old applicants from Scotland by POLAR3 quintile: 13 days after A level results day Placed 18 year old applicants: change relative to 2014 cycle totals

Applicant Status	POLAR3	2011	2012	2013	2014	2015
Placed	Quintile 1	-24%	-17%	-12%	0%	-1%
	Quintile 2	-3%	-8%	-5%	0%	6%
	Quintile 3	-7%	0%	-1%	0%	-0%
	Quintile 4	-3%	-2%	-3%	0%	1%
	Quintile 5	1%	-0%	1%	0%	-1%

PX.16 Placed 18 year old applicants from Scotland by POLAR3 quintile: 13 days after A level results day

Placed 18 year old applicants: entry rate





PX.17 Placed 18 year old applicants from Scotland by POLAR3 quintile: 13 days after A level results day Placed 18 year old applicants: entry rate

Applicant Status	POLAR3	2011	2012	2013	2014	2015
Placed	Quintile 1	7.4%	8.2%	8.7%	9.8%	9.9%
	Quintile 2	12.3%	11.8%	12.3%	13.0%	14.2%
	Quintile 3	16.3%	17.8%	17.8%	18.2%	18.5%
	Quintile 4	21.4%	21.9%	22.0%	22.6%	23.3%
	Quintile 5	34.3%	34.4%	34.9%	34.8%	35.1%

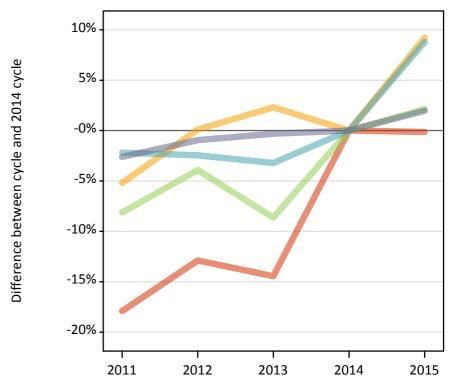
PX.18 Placed **18** year old applicants from Scotland by POLAR3 quintile: **13** days after A level results day Placed 18 year old applicants: entry rate (indexed to 100 = Quintile 1)

Applicant Status	POLAR3	2011	2012	2013	2014	2015
Placed	Quintile 1	100	100	100	100	100
	Quintile 2	165	144	141	133	143
	Quintile 3	220	216	205	185	187
	Quintile 4	288	265	253	231	235
	Quintile 5	462	417	402	355	354

PX.19 Placed 18 year old applicants from Wales by POLAR3 quintile: 13 days after A level results day

Placed 18 year old applicants: change relative to 2014 cycle totals





PX.20 Placed 18 year old applicants from Wales by POLAR3 quintile: 13 days after A level results day

Applicant Status	POLAR3	2011	2012	2013	2014	2015
Placed	Quintile 1	1,210	1,280	1,260	1,470	1,470
	Quintile 2	1,850	1,950	2,000	1,950	2,130
	Quintile 3	1,600	1,670	1,590	1,740	1,770
	Quintile 4	2,160	2,150	2,130	2,210	2,400
	Quintile 5	2,580	2,620	2,640	2,650	2,700

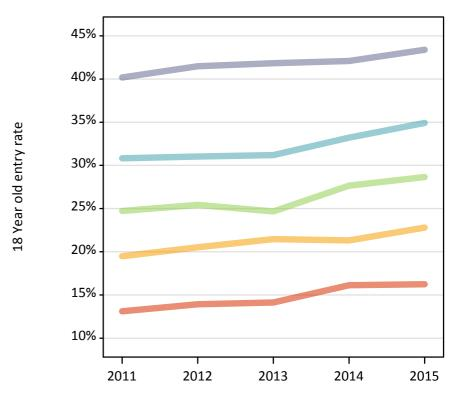
PX.21 Placed 18 year old applicants from Wales by POLAR3 quintile: 13 days after A level results day Placed 18 year old applicants: change relative to 2014 cycle totals

Applicant Status	POLAR3	2011	2012	2013	2014	2015
Placed	Quintile 1	-18%	-13%	-14%	0%	-0%
	Quintile 2	-5%	0%	2%	0%	9%
	Quintile 3	-8%	-4%	-9%	0%	2%
	Quintile 4	-2%	-2%	-3%	0%	9%
	Quintile 5	-3%	-1%	-0%	0%	2%

PX.22 Placed 18 year old applicants from Wales by POLAR3 quintile: 13 days after A level results day

Placed 18 year old applicants: entry rate





PX.23 Placed 18 year old applicants from Wales by POLAR3 quintile: 13 days after A level results day Placed 18 year old applicants: entry rate

Applicant Status	POLAR3	2011	2012	2013	2014	2015
Placed	Quintile 1	13.1%	13.9%	14.1%	16.1%	16.2%
	Quintile 2	19.5%	20.5%	21.5%	21.3%	22.8%
	Quintile 3	24.7%	25.4%	24.7%	27.6%	28.7%
	Quintile 4	30.8%	31.0%	31.2%	33.2%	34.9%
	Quintile 5	40.2%	41.5%	41.8%	42.1%	43.4%

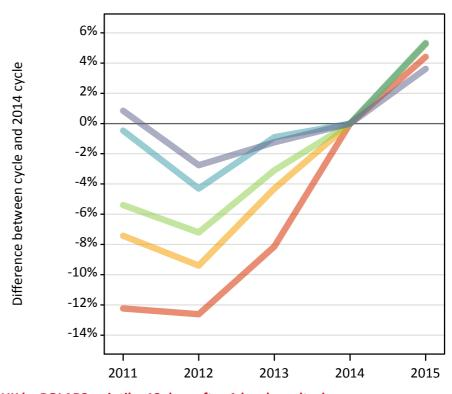
PX.24 Placed 18 year old applicants from Wales by POLAR3 quintile: 13 days after A level results day Placed 18 year old applicants: entry rate (indexed to 100 = Quintile 1)

Applicant Status	POLAR3	2011	2012	2013	2014	2015
Placed	Quintile 1	100	100	100	100	100
	Quintile 2	149	147	152	132	140
	Quintile 3	189	183	175	171	176
	Quintile 4	235	223	221	206	215
	Quintile 5	307	298	296	261	267

PX.25 Placed 18 year old applicants from the UK by POLAR3 quintile: 13 days after A level results day

Placed 18 year old applicants: change relative to 2014 cycle totals





PX.26 Placed 18 year old applicants from the UK by POLAR3 quintile: 13 days after A level results day


Applicant Status	POLAR3	2011	2012	2013	2014	2015
Placed	Quintile 1	20,670	20,580	21,640	23,560	24,600
	Quintile 2	31,110	30,450	32,160	33,610	35,370
	Quintile 3	40,220	39,440	41,190	42,510	44,780
	Quintile 4	51,430	49,450	51,210	51,670	54,420
	Quintile 5	71,290	68,750	69,820	70,700	73,250

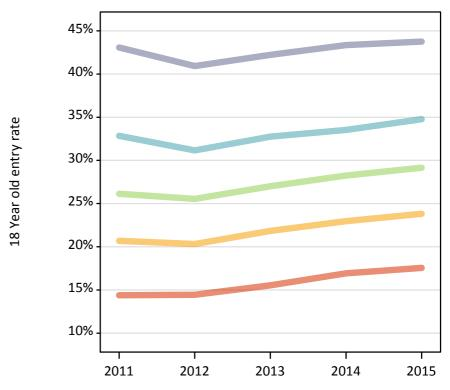
PX.27 Placed 18 year old applicants from the UK by POLAR3 quintile: 13 days after A level results day Placed 18 year old applicants: change relative to 2014 cycle totals

Applicant Status	POLAR3	2011	2012	2013	2014	2015
Placed	Quintile 1	-12%	-13%	-8%	0%	4%
	Quintile 2	-7%	-9%	-4%	0%	5%
	Quintile 3	-5%	-7%	-3%	0%	5%
	Quintile 4	-0%	-4%	-1%	0%	5%
	Quintile 5	1%	-3%	-1%	0%	4%

PX.28 Placed 18 year old applicants from the UK by POLAR3 quintile: 13 days after A level results day

Placed 18 year old applicants: entry rate





PX.29 Placed 18 year old applicants from the UK by POLAR3 quintile: 13 days after A level results day Placed 18 year old applicants: entry rate

Applicant Status	POLAR3	2011	2012	2013	2014	2015
Placed	Quintile 1	14.4%	14.4%	15.5%	16.9%	17.6%
	Quintile 2	20.7%	20.3%	21.8%	23.0%	23.8%
	Quintile 3	26.1%	25.5%	27.0%	28.2%	29.2%
	Quintile 4	32.8%	31.2%	32.7%	33.5%	34.8%
	Quintile 5	43.1%	40.9%	42.2%	43.3%	43.8%

PX.30 Placed 18 year old applicants from the UK by POLAR3 quintile: 13 days after A level results day Placed 18 year old applicants: entry rate (indexed to 100 = Quintile 1)

Applicant Status	POLAR3	2011	2012	2013	2014	2015
Placed	Quintile 1	100	100	100	100	100
	Quintile 2	144	141	141	136	136
	Quintile 3	182	177	174	167	166
	Quintile 4	228	216	211	198	198
	Quintile 5	299	283	272	256	249