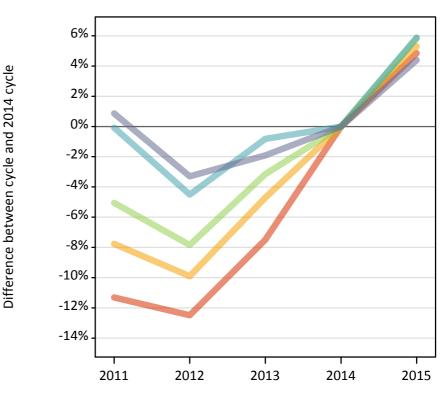
Daily Clearing Analysis: POLAR3

Analysis at 00:05 on Thursday 27 August 2015 (14 days after A level results day) P.1 Placed 18 year old applicants from England by POLAR3 quintile: 14 days after A level results day Placed 18 year old applicants: change relative to 2014 cycle totals

Quintile	1
Quintile	2
Quintile	3
Quintile	4
Quintile	5



P.2 Placed 18 year old applicants from England by POLAR3 quintile: 14 days after A level results day

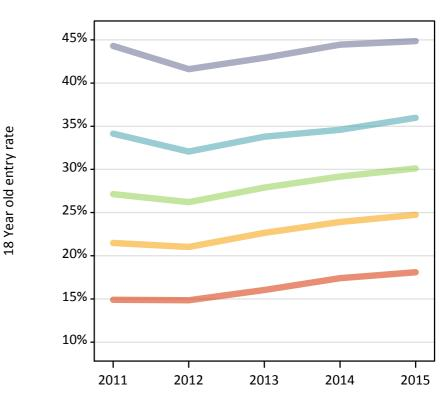
Applicant Status	POLAR3	2011	2012	2013	2014	2015
Placed	Quintile 1	18,660	18,410	19,460	21,030	22,050
	Quintile 2	27,260	26,630	28,160	29,550	31,120
	Quintile 3	35,570	34,530	36,290	37,470	39,650
	Quintile 4	43,650	41,710	43,330	43,680	46,250
	Quintile 5	58,740	56,320	57,120	58,240	60,790

P.3 Placed 18 year old applicants from England by POLAR3 quintile: 14 days after A level results day Placed 18 year old applicants: change relative to 2014 cycle totals

Applicant Status	POLAR3	2011	2012	2013	2014	2015
Placed	Quintile 1	-11%	-12%	-7%	0%	5%
	Quintile 2	-8%	-10%	-5%	0%	5%
	Quintile 3	-5%	-8%	-3%	0%	6%
	Quintile 4	-0%	-5%	-1%	0%	6%
	Quintile 5	1%	-3%	-2%	0%	4%

P.4 Placed 18 year old applicants from England by POLAR3 quintile: 14 days after A level results day Placed 18 year old applicants: entry rate





P.5 Placed 18 year old applicants from England by POLAR3 quintile: 14 days after A level results day Placed 18 year old applicants: entry rate

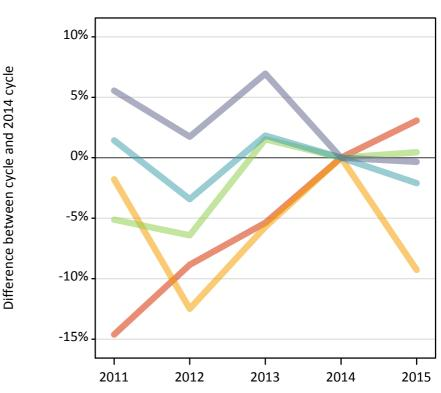
Applicant Status	POLAR3	2011	2012	2013	2014	2015
Placed	Quintile 1	14.9%	14.8%	16.0%	17.4%	18.1%
	Quintile 2	21.5%	21.0%	22.6%	23.9%	24.7%
	Quintile 3	27.1%	26.2%	27.9%	29.2%	30.1%
	Quintile 4	34.1%	32.1%	33.8%	34.6%	36.0%
	Quintile 5	44.3%	41.6%	42.9%	44.4%	44.9%

P.6 Placed 18 year old applicants from England by POLAR3 quintile: 14 days after A level results day

Applicant Status	POLAR3	2011	2012	2013	2014	2015
Placed	Quintile 1	100	100	100	100	100
	Quintile 2	144	142	141	137	137
	Quintile 3	182	177	174	168	167
	Quintile 4	229	216	211	199	199
	Quintile 5	297	280	268	255	248

P.7 Placed 18 year old applicants from Northern Ireland by POLAR3 quintile: 14 days after A level results day Placed 18 year old applicants: change relative to 2014 cycle totals





P.8 Placed 18 year old applicants from Northern Ireland by POLAR3 quintile: 14 days after A level results day

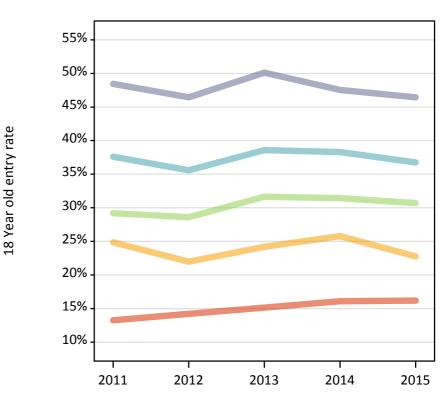
Applicant Status	POLAR3	2011	2012	2013	2014	2015
Placed	Quintile 1	440	470	490	520	540
	Quintile 2	830	740	790	840	760
	Quintile 3	1,240	1,230	1,330	1,310	1,320
	Quintile 4	2,610	2,480	2,620	2,570	2,520
	Quintile 5	3,460	3,340	3,510	3,280	3,270

P.9 Placed 18 year old applicants from Northern Ireland by POLAR3 quintile: 14 days after A level results day Placed 18 year old applicants: change relative to 2014 cycle totals

Applicant Status	POLAR3	2011	2012	2013	2014	2015
Placed	Quintile 1	-15%	-9%	-5%	0%	3%
	Quintile 2	-2%	-12%	-6%	0%	-9%
	Quintile 3	-5%	-6%	2%	0%	0%
	Quintile 4	1%	-3%	2%	0%	-2%
	Quintile 5	6%	2%	7%	0%	-0%

P.10 Placed 18 year old applicants from Northern Ireland by POLAR3 quintile: 14 days after A level results day Placed 18 year old applicants: entry rate





P.11 Placed 18 year old applicants from Northern Ireland by POLAR3 quintile: 14 days after A level results day Placed 18 year old applicants: entry rate

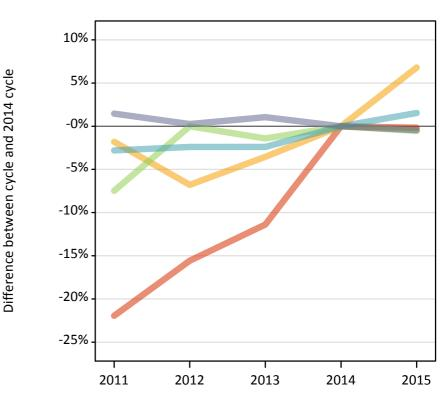
Applicant Status	POLAR3	2011	2012	2013	2014	2015
Placed	Quintile 1	13.3%	14.2%	15.1%	16.1%	16.2%
	Quintile 2	24.9%	22.0%	24.2%	25.8%	22.8%
	Quintile 3	29.2%	28.6%	31.6%	31.4%	30.7%
	Quintile 4	37.6%	35.6%	38.6%	38.3%	36.7%
	Quintile 5	48.4%	46.4%	50.1%	47.5%	46.4%

P.12 Placed 18 year old applicants from Northern Ireland by POLAR3 quintile: 14 days after A level results day Placed 18 year old applicants: entry rate (indexed to 100 = Quintile 1)

Applicant Status	POLAR3	2011	2012	2013	2014	2015
Placed	Quintile 1	100	100	100	100	100
	Quintile 2	187	155	160	160	141
	Quintile 3	220	201	209	195	190
	Quintile 4	283	251	255	238	227
	Quintile 5	365	327	331	296	287

P.13 Placed 18 year old applicants from Scotland by POLAR3 quintile: 14 days after A level results day Placed 18 year old applicants: change relative to 2014 cycle totals





P.14 Placed 18 year old applicants from Scotland by POLAR3 quintile: 14 days after A level results day

Applicant Status	POLAR3	2011	2012	2013	2014	2015
Placed	Quintile 1	470	500	530	600	600
	Quintile 2	1,360	1,290	1,330	1,380	1,480
	Quintile 3	2,030	2,190	2,160	2,190	2,180
	Quintile 4	3,290	3,300	3,300	3,380	3,430
	Quintile 5	6,830	6,750	6,800	6,730	6,700

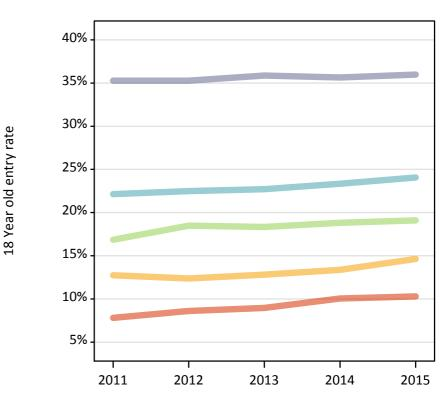
P.15 Placed 18 year old applicants from Scotland by POLAR3 quintile: 14 days after A level results day

Placed 18 year old applicants: change relative to 2014 cycle totals

Applicant Status	POLAR3	2011	2012	2013	2014	2015
Placed	Quintile 1	-22%	-16%	-11%	0%	-0%
	Quintile 2	-2%	-7%	-4%	0%	7%
	Quintile 3	-7%	0%	-1%	0%	-1%
	Quintile 4	-3%	-2%	-2%	0%	2%
	Quintile 5	1%	0%	1%	0%	-0%

P.16 Placed 18 year old applicants from Scotland by POLAR3 quintile: 14 days after A level results day Placed 18 year old applicants: entry rate





P.17 Placed 18 year old applicants from Scotland by POLAR3 quintile: 14 days after A level results day Placed 18 year old applicants: entry rate

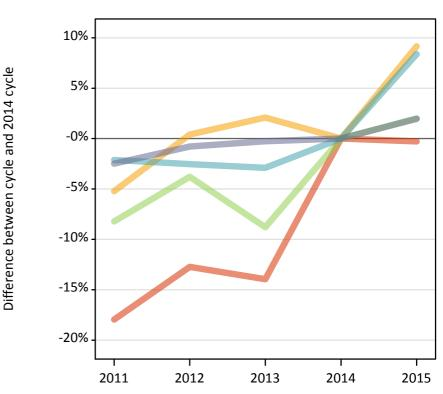
Applicant Status	POLAR3	2011	2012	2013	2014	2015
Placed	Quintile 1	7.8%	8.6%	9.0%	10.1%	10.3%
	Quintile 2	12.7%	12.4%	12.8%	13.4%	14.6%
	Quintile 3	16.9%	18.5%	18.3%	18.8%	19.1%
	Quintile 4	22.1%	22.5%	22.7%	23.3%	24.1%
	Quintile 5	35.3%	35.3%	35.9%	35.6%	36.0%

P.18 Placed 18 year old applicants from Scotland by POLAR3 quintile: 14 days after A level results day

Applicant Status	POLAR3	2011	2012	2013	2014	2015
Placed	Quintile 1	100	100	100	100	100
	Quintile 2	163	144	143	133	142
	Quintile 3	216	215	204	187	186
	Quintile 4	284	261	253	232	234
	Quintile 5	452	410	400	354	349

P.19 Placed 18 year old applicants from Wales by POLAR3 quintile: 14 days after A level results day Placed 18 year old applicants: change relative to 2014 cycle totals





P.20 Placed 18 year old applicants from Wales by POLAR3 quintile: 14 days after A level results day

Applicant Status	POLAR3	2011	2012	2013	2014	2015
Placed	Quintile 1	1,210	1,290	1,270	1,480	1,470
	Quintile 2	1,850	1,960	2,000	1,960	2,140
	Quintile 3	1,600	1,680	1,590	1,740	1,780
	Quintile 4	2,160	2,150	2,150	2,210	2,400
	Quintile 5	2,580	2,630	2,640	2,650	2,700

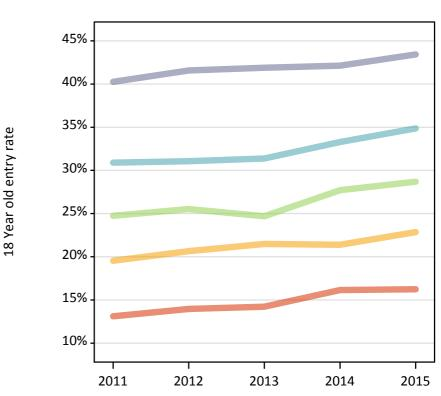
P.21 Placed 18 year old applicants from Wales by POLAR3 quintile: 14 days after A level results day

Placed 18 year old applicants: change relative to 2014 cycle totals

Applicant Status	POLAR3	2011	2012	2013	2014	2015
Placed	Quintile 1	-18%	-13%	-14%	0%	-0%
	Quintile 2	-5%	0%	2%	0%	9%
	Quintile 3	-8%	-4%	-9%	0%	2%
	Quintile 4	-2%	-3%	-3%	0%	8%
	Quintile 5	-2%	-1%	-0%	0%	2%

P.22 Placed 18 year old applicants from Wales by POLAR3 quintile: 14 days after A level results day Placed 18 year old applicants: entry rate





P.23 Placed 18 year old applicants from Wales by POLAR3 quintile: 14 days after A level results day Placed 18 year old applicants: entry rate

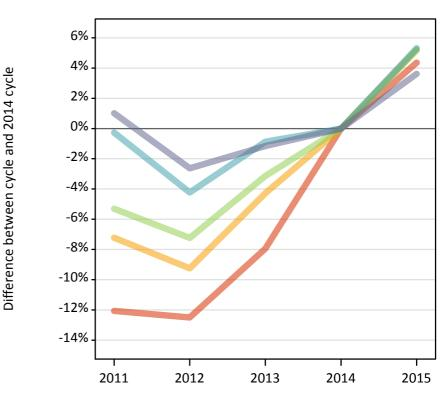
Applicant Status	POLAR3	2011	2012	2013	2014	2015
Placed	Quintile 1	13.1%	14.0%	14.2%	16.2%	16.2%
	Quintile 2	19.5%	20.6%	21.5%	21.4%	22.9%
	Quintile 3	24.8%	25.5%	24.7%	27.7%	28.7%
	Quintile 4	30.9%	31.1%	31.4%	33.3%	34.9%
	Quintile 5	40.3%	41.6%	41.9%	42.1%	43.4%

P.24 Placed 18 year old applicants from Wales by POLAR3 quintile: 14 days after A level results day

Applicant Status	POLAR3	2011	2012	2013	2014	2015
Placed	Quintile 1	100	100	100	100	100
	Quintile 2	149	148	151	132	141
	Quintile 3	189	183	174	172	177
	Quintile 4	236	223	221	206	215
	Quintile 5	307	298	295	261	267

P.25 Placed 18 year old applicants from the UK by POLAR3 quintile: 14 days after A level results day Placed 18 year old applicants: change relative to 2014 cycle totals





P.26 Placed 18 year old applicants from the UK by POLAR3 quintile: 14 days after A level results day

Applicant Status	POLAR3	2011	2012	2013	2014	2015
Placed	Quintile 1	20,780	20,670	21,750	23,630	24,660
	Quintile 2	31,300	30,620	32,290	33,730	35,500
	Quintile 3	40,440	39,620	41,370	42,710	44,920
	Quintile 4	51,700	49,650	51,390	51,840	54,590
	Quintile 5	71,610	69,030	70,070	70,890	73,460

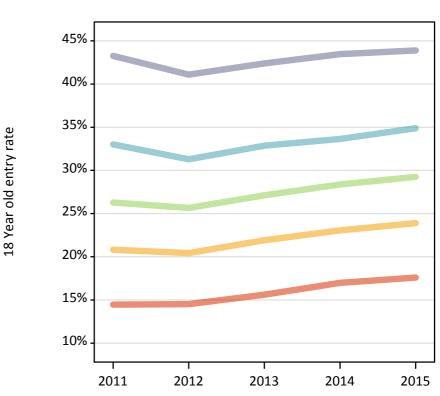
P.27 Placed 18 year old applicants from the UK by POLAR3 quintile: 14 days after A level results day

Placed 18 year old applicants: change relative to 2014 cycle totals

Applicant Status	POLAR3	2011	2012	2013	2014	2015
Placed	Quintile 1	-12%	-12%	-8%	0%	4%
	Quintile 2	-7%	-9%	-4%	0%	5%
	Quintile 3	-5%	-7%	-3%	0%	5%
	Quintile 4	-0%	-4%	-1%	0%	5%
	Quintile 5	1%	-3%	-1%	0%	4%

P.28 Placed 18 year old applicants from the UK by POLAR3 quintile: 14 days after A level results day Placed 18 year old applicants: entry rate





P.29 Placed 18 year old applicants from the UK by POLAR3 quintile: 14 days after A level results day Placed 18 year old applicants: entry rate

Applicant Status	POLAR3	2011	2012	2013	2014	2015
Placed	Quintile 1	14.5%	14.5%	15.6%	17.0%	17.6%
	Quintile 2	20.8%	20.4%	21.9%	23.1%	23.9%
	Quintile 3	26.3%	25.7%	27.1%	28.4%	29.3%
	Quintile 4	33.0%	31.3%	32.9%	33.6%	34.9%
	Quintile 5	43.3%	41.1%	42.4%	43.5%	43.9%

P.30 Placed 18 year old applicants from the UK by POLAR3 quintile: 14 days after A level results day

Applicant Status	POLAR3	2011	2012	2013	2014	2015
Placed	Quintile 1	100	100	100	100	100
	Quintile 2	144	141	140	136	136
	Quintile 3	182	177	174	167	166
	Quintile 4	228	216	211	198	198
	Quintile 5	299	283	272	256	249