

Daily Clearing Analysis: Overview

Analysis at 00:05 on Thursday 18 August 2016 (A level results day)

A.1 Applicants by type and status from Scotland, 2016 cycle

Applicant type	Status	2016
Main scheme	Placed (Clearing)	670
	Placed (Adjustment)	0
	Placed (Firm)	29,080
	Placed (Insurance)	1,410
	Placed (Other)	620
	Holding offer	2,530
	Free to be placed in Clearing	14,650
Direct to Clearing	Placed (Direct to Clearing)	150
	Other (Direct to Clearing)	380
All applicants	Placed	31,930

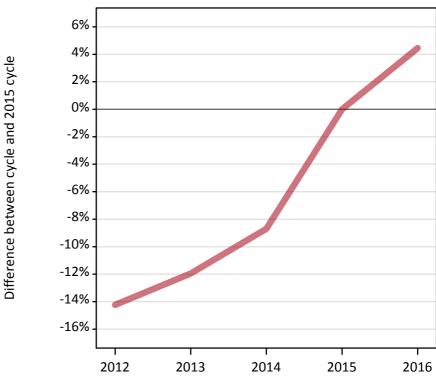
A.2 Summary of applicants who are placed, holding offers or free to be placed in Clearing (Scotland)



A.3 All placed applicants from Scotland: A level results day

All placed applicants: difference between cycle and 2015 cycle

Placed



A.4 All placed applicants from Scotland: A level results day

All placed applicants: applicants at A level results day

Applicant type	Status	2012	2013	2014	2015	2016
All applicants	Placed	26,220	26,910	27,910	30,570	31,930

A.5 All placed applicants from Scotland: A level results day

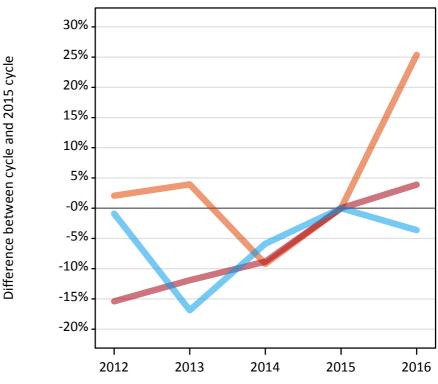
All placed applicants: difference between cycle and 2015 cycle

Applicant type Status	201:	2013	2014	2015	2016
All applicants Placed	-149	-12%	-9%	0%	4%

A.6 Placed main scheme applicants from Scotland: A level results day

Selected placed routes: difference between cycle and 2015 cycle

Placed (Clearing)
Placed (Firm)
Placed (Insurance)



A.7 Placed main scheme applicants from Scotland: A level results day

All Main scheme placed routes (excluding Adjustment): applicants at A level results day

Applicant type	Status	2012	2013	2014	2015	2016
Main scheme	Placed (Clearing)	540	550	480	530	670
	Placed (Firm)	23,680	24,660	25,520	27,990	29,080
	Placed (Insurance)	1,450	1,220	1,380	1,460	1,410
	Placed (Other)	510	430	480	510	620

A.8 Placed main scheme applicants from Scotland: A level results day

Selected placed routes: difference between cycle and 2015 cycle

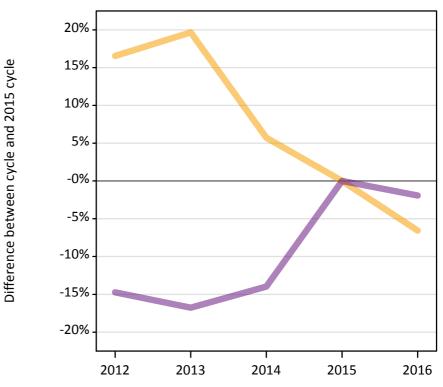
Applicant type	Status	2012	2013	2014	2015	2016
Main scheme	Placed (Clearing)	2%	4%	-9%	0%	25%
	Placed (Firm)	-15%	-12%	-9%	0%	4%
	Placed (Insurance)	-1%	-17%	-6%	0%	-4%

A.9 Main scheme applicants placed through adjustment: A level results day Placed through adjustment: difference between cycle and 2015 cycle
[Analysis on placed by adjustment available from 19 August 2016]
A.10 Main scheme applicants placed through adjustment: A level results day Placed through adjustment: applicants at A level results day
[Analysis on placed by adjustment available from 19 August 2016]
A.11 Main scheme applicants placed through adjustment: A level results day Placed through adjustment: difference between cycle and 2015 cycle
[Analysis on placed by adjustment available from 19 August 2016]

A.12 Main scheme applicants not currently placed from Scotland: A level results day

Applicants in unplaced states: difference between cycle and 2015 cycle

Holding offer
Free to be placed in Clearing



A.13 Main scheme applicants not currently placed from Scotland: A level results day

Applicants in unplaced states: applicants at A level results day

Applicant type	Status	2012	2013	2014	2015	2016
Main scheme	Holding offer	3,160	3,250	2,870	2,710	2,530
	Free to be placed in Clearing	12,740	12,440	12,850	14,940	14,650

A.14 Main scheme applicants not currently placed from Scotland: A level results day

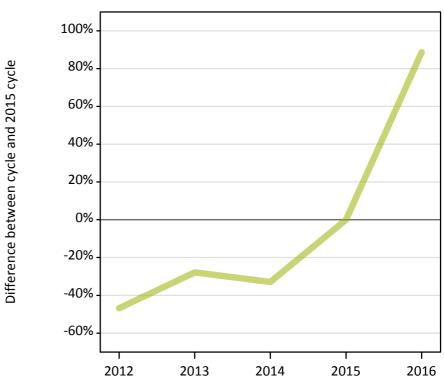
Applicants in unplaced states: difference between cycle and 2015 cycle

1	Applicant type	Status	2012	2013	2014	2015	2016
I	Main scheme	Holding offer	17%	20%	6%	0%	-7%
		Free to be placed in Clearing	-15%	-17%	-14%	0%	-2%

A.15 Direct to Clearing applicants from Scotland: A level results day

Placed (Direct to Clearing): difference between cycle and 2015 cycle

Placed (Direct to Clearing)



A.16 Direct to Clearing applicants from Scotland: A level results day Direct to Clearing A level results day

Applicant type	Status	2012	2013	2014	2015	2016
Direct to Clearing	Placed (Direct to Clearing)	40	60	50	80	150
	Other (Direct to Clearing)	310	280	240	340	380

A.17 Direct to Clearing applicants from Scotland: A level results day

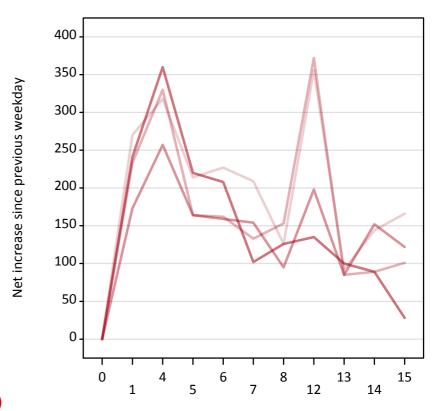
Placed (Direct to Clearing): difference between cycle and 2015 cycle

Applicant type	Status	2012	2013	2014	2015	2016
Direct to Clearing	Placed (Direct to Clearing)	-47%	-28%	-33%	0%	89%

A.18 All Placed: Daily net change (from Scotland)

Net increase since previous weekday (2016 cycle up to A level results day)



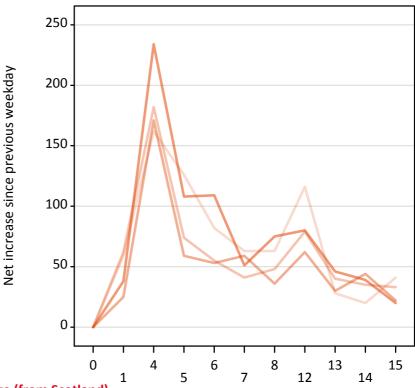


A.19 All Placed: Daily net change (from Scotland)

Applicant status, days since A leve	el results day	2012	2013	2014	2015	2016
All Placed	0	0	0	0	0	0
	1	270	230	170	240	
	4	320	330	260	360	
	5	210	160	160	220	
	6	230	160	160	210	
	7	210	130	150	100	
	8	130	150	100	130	
	12	360	370	200	140	
	13	90	90	90	100	
	14	140	90	150	90	
	15	170	100	120	30	

A.20 Placed through Clearing only: Daily net change (from Scotland)





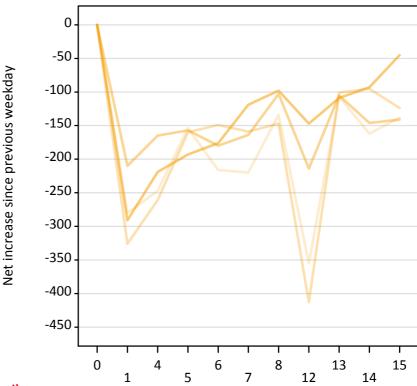
A.21 Placed through Clearing only: Daily net change (from Scotland)Net increase since previous weekday (2016 cycle up to A level results day)

Applicant status, days since A lev	el results day	2012	2013	2014	2015	2016
Placed through Clearing only	0	0	0	0	0	0
	1	60	60	30	40	
	4	160	180	170	230	
	5	130	70	60	110	
	6	80	60	50	110	
	7	60	40	60	50	
	8	60	50	40	80	
	12	120	80	60	80	
	13	30	40	30	50	
	14	20	40	40	40	
	15	40	30	20	20	

A.22 Holding Offer: Daily net change (from Scotland)

Net increase since previous weekday (2016 cycle up to A level results day)



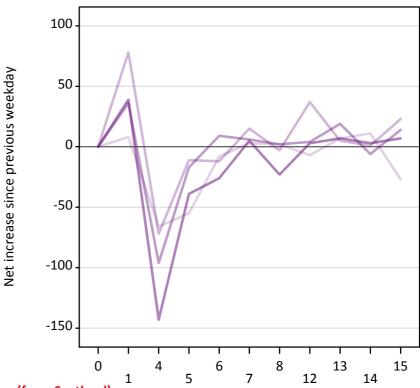


A.23 Holding Offer: Daily net change (from Scotland)

Applicant status, days since A level results day		2012	2013	2014	2015	2016
Holding Offer	0	0	0	0	0	0
	1	-280	-330	-210	-290	
	4	-250	-260	-170	-220	
	5	-150	-160	-160	-190	
	6	-220	-150	-180	-180	
	7	-220	-160	-160	-120	
	8	-130	-150	-100	-100	
	12	-360	-410	-210	-150	
	13	-110	-100	-110	-110	
	14	-160	-100	-150	-90	
	15	-140	-120	-140	-50	

A.24 Free to be placed in Clearing: Daily net change (from Scotland)





A.25 Free to be placed in Clearing: Daily net change (from Scotland)

Net increase since previous weekday (2016 cycle up to A level results day)

Applicant status, days since A level results day		2012	2013	2014	2015	2016
Free to be placed in Clearing	0	0	0	0	0	0
	1	10	80	40	40	
	4	-70	-70	-100	-140	
	5	-60	-10	-20	-40	
	6	-10	-10	10	-30	
	7	0	20	10	10	
	8	0	0	0	-20	
	12	-10	40	0	0	
	13	10	10	20	10	
	14	10	0	-10	0	
	15	-30	20	10	10	