

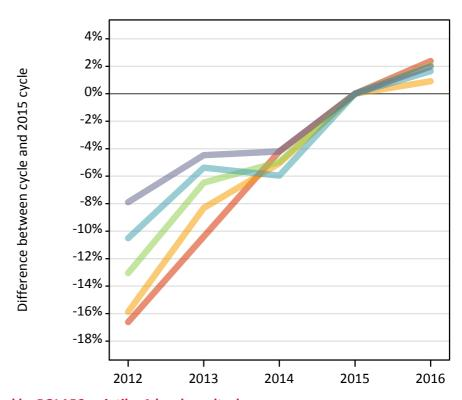
Daily Clearing Analysis: POLAR3

Analysis at 00:05 on Thursday 18 August 2016 (A level results day)

P.1 Placed 18 year old applicants from England by POLAR3 quintile: A level results day

Placed 18 year old applicants: change relative to 2015 cycle totals





P.2 Placed 18 year old applicants from England by POLAR3 quintile: A level results day


Applicant Status	POLAR3	2012	2013	2014	2015	2016
Placed	Quintile 1	15,370	16,520	17,660	18,440	18,880
	Quintile 2	22,010	23,980	24,830	26,160	26,400
	Quintile 3	28,390	30,540	31,030	32,650	33,330
	Quintile 4	34,730	36,720	36,500	38,810	39,450
	Quintile 5	46,950	48,700	48,830	50,970	51,980

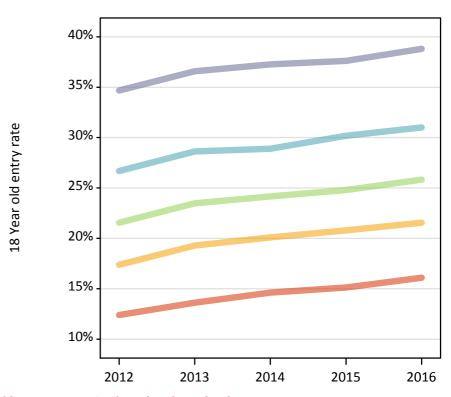
P.3 Placed 18 year old applicants from England by POLAR3 quintile: A level results day

Applicant Status	POLAR3	2012	2013	2014	2015	2016
Placed	Quintile 1	-17%	-10%	-4%	0%	2%
	Quintile 2	-16%	-8%	-5%	0%	1%
	Quintile 3	-13%	-6%	-5%	0%	2%
	Quintile 4	-11%	-5%	-6%	0%	2%
	Quintile 5	-8%	-4%	-4%	0%	2%

P.4 Placed 18 year old applicants from England by POLAR3 quintile: A level results day

Placed 18 year old applicants: entry rate





P.5 Placed 18 year old applicants from England by POLAR3 quintile: A level results day

Placed 18 year old applicants: entry rate

Applicant Status	POLAR3	2012	2013	2014	2015	2016
Placed	Quintile 1	12.4%	13.6%	14.6%	15.1%	16.1%
	Quintile 2	17.4%	19.3%	20.1%	20.8%	21.6%
	Quintile 3	21.6%	23.5%	24.2%	24.8%	25.8%
	Quintile 4	26.7%	28.6%	28.9%	30.2%	31.0%
	Quintile 5	34.7%	36.6%	37.3%	37.6%	38.8%

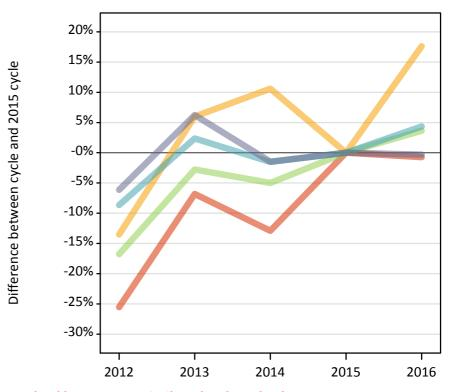
P.6 Placed 18 year old applicants from England by POLAR3 quintile: A level results day

Applicant Status	POLAR3	2012	2013	2014	2015	2016
Placed	Quintile 1	100	100	100	100	100
	Quintile 2	140	142	138	138	134
	Quintile 3	174	172	165	164	161
	Quintile 4	215	210	198	200	193
	Quintile 5	280	269	255	249	241

P.7 Placed 18 year old applicants from Northern Ireland by POLAR3 quintile: A level results day

Placed 18 year old applicants: change relative to 2015 cycle totals





P.8 Placed 18 year old applicants from Northern Ireland by POLAR3 quintile: A level results day


Applicant Status	POLAR3	2012	2013	2014	2015	2016
Placed	Quintile 1	310	380	360	410	410
	Quintile 2	510	620	650	590	690
	Quintile 3	870	1,020	990	1,040	1,080
	Quintile 4	1,850	2,070	1,990	2,020	2,110
	Quintile 5	2,500	2,830	2,620	2,660	2,660

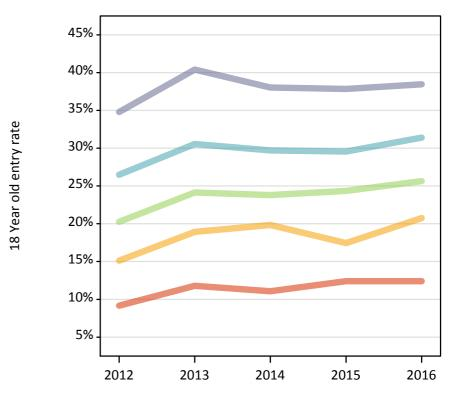
P.9 Placed 18 year old applicants from Northern Ireland by POLAR3 quintile: A level results day Placed 18 year old applicants: change relative to 2015 cycle totals

Applicant Status	POLAR3	2012	2013	2014	2015	2016
Placed	Quintile 1	-26%	-7%	-13%	0%	-1%
	Quintile 2	-14%	6%	11%	0%	18%
	Quintile 3	-17%	-3%	-5%	0%	4%
	Quintile 4	-9%	2%	-2%	0%	4%
	Quintile 5	-6%	6%	-1%	0%	-0%

P.10 Placed 18 year old applicants from Northern Ireland by POLAR3 quintile: A level results day

Placed 18 year old applicants: entry rate





P.11 Placed 18 year old applicants from Northern Ireland by POLAR3 quintile: A level results day Placed 18 year old applicants: entry rate


Applicant Status	POLAR3	2012	2013	2014	2015	2016
Placed	Quintile 1	9.2%	11.8%	11.1%	12.4%	12.4%
	Quintile 2	15.1%	18.9%	19.8%	17.5%	20.7%
	Quintile 3	20.3%	24.1%	23.8%	24.3%	25.7%
	Quintile 4	26.5%	30.6%	29.7%	29.6%	31.4%
	Quintile 5	34.8%	40.4%	38.0%	37.8%	38.5%

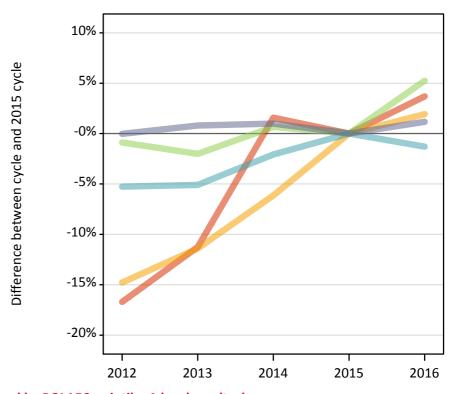
P.12 Placed 18 year old applicants from Northern Ireland by POLAR3 quintile: A level results day

Applicant Status	POLAR3	2012	2013	2014	2015	2016
Placed	Quintile 1	100	100	100	100	100
	Quintile 2	165	161	179	141	167
	Quintile 3	221	205	215	196	207
	Quintile 4	289	259	268	238	253
	Quintile 5	380	343	343	305	310

P.13 Placed 18 year old applicants from Scotland by POLAR3 quintile: A level results day

Placed 18 year old applicants: change relative to 2015 cycle totals





P.14 Placed 18 year old applicants from Scotland by POLAR3 quintile: A level results day

Applicant Status	POLAR3	2012	2013	2014	2015	2016
Placed	Quintile 1	470	510	580	570	590
	Quintile 2	1,230	1,280	1,360	1,450	1,480
	Quintile 3	2,120	2,090	2,150	2,140	2,250
	Quintile 4	3,200	3,210	3,310	3,380	3,340
	Quintile 5	6,570	6,630	6,640	6,570	6,650

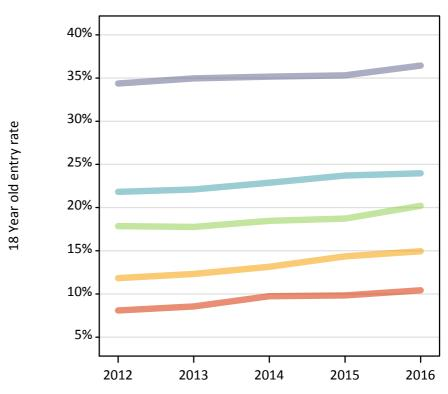
P.15 Placed 18 year old applicants from Scotland by POLAR3 quintile: A level results day

Applicant Status	POLAR3	2012	2013	2014	2015	2016
Placed	Quintile 1	-17%	-11%	2%	0%	4%
	Quintile 2	-15%	-11%	-6%	0%	2%
	Quintile 3	-1%	-2%	1%	0%	5%
	Quintile 4	-5%	-5%	-2%	0%	-1%
	Quintile 5	-0%	1%	1%	0%	1%

P.16 Placed 18 year old applicants from Scotland by POLAR3 quintile: A level results day

Placed 18 year old applicants: entry rate





P.17 Placed 18 year old applicants from Scotland by POLAR3 quintile: A level results day

Placed 18 year old applicants: entry rate

Applicant Status	POLAR3	2012	2013	2014	2015	2016
Placed	Quintile 1	8.1%	8.6%	9.7%	9.8%	10.4%
	Quintile 2	11.8%	12.3%	13.1%	14.3%	14.9%
	Quintile 3	17.8%	17.8%	18.5%	18.7%	20.2%
	Quintile 4	21.8%	22.1%	22.9%	23.7%	24.0%
	Quintile 5	34.4%	35.0%	35.2%	35.3%	36.4%

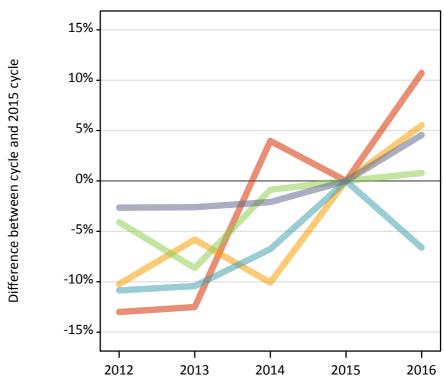
P.18 Placed 18 year old applicants from Scotland by POLAR3 quintile: A level results day

Applicant Status	POLAR3	2012	2013	2014	2015	2016
Placed	Quintile 1	100	100	100	100	100
	Quintile 2	146	144	135	146	143
	Quintile 3	220	207	190	190	194
	Quintile 4	270	258	235	241	230
	Quintile 5	425	408	361	359	350

P.19 Placed 18 year old applicants from Wales by POLAR3 quintile: A level results day

Placed 18 year old applicants: change relative to 2015 cycle totals





P.20 Placed 18 year old applicants from Wales by POLAR3 quintile: A level results day

Applicant Status	POLAR3	2012	2013	2014	2015	2016
Placed	Quintile 1	1,070	1,080	1,280	1,230	1,360
	Quintile 2	1,640	1,720	1,640	1,830	1,930
	Quintile 3	1,430	1,360	1,480	1,490	1,510
	Quintile 4	1,850	1,860	1,930	2,070	1,930
	Quintile 5	2,280	2,280	2,290	2,340	2,450

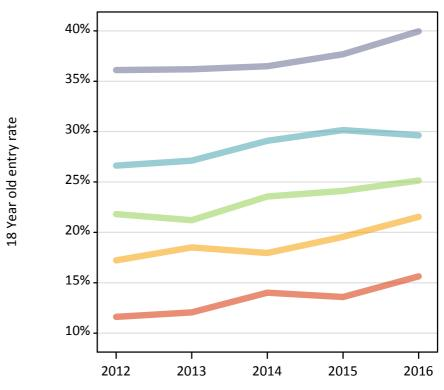
P.21 Placed 18 year old applicants from Wales by POLAR3 quintile: A level results day

Applicant Status	POLAR3	2012	2013	2014	2015	2016
Placed	Quintile 1	-13%	-13%	4%	0%	11%
	Quintile 2	-10%	-6%	-10%	0%	6%
	Quintile 3	-4%	-9%	-1%	0%	1%
	Quintile 4	-11%	-10%	-7%	0%	-7%
	Quintile 5	-3%	-3%	-2%	0%	5%

P.22 Placed 18 year old applicants from Wales by POLAR3 quintile: A level results day

Placed 18 year old applicants: entry rate





P.23 Placed 18 year old applicants from Wales by POLAR3 quintile: A level results day

Placed 18 year old applicants: entry rate

Applicant Status	POLAR3	2012	2013	2014	2015	2016
Placed	Quintile 1	11.6%	12.1%	14.0%	13.6%	15.6%
	Quintile 2	17.2%	18.5%	18.0%	19.6%	21.5%
	Quintile 3	21.8%	21.2%	23.6%	24.1%	25.2%
	Quintile 4	26.6%	27.1%	29.1%	30.1%	29.6%
	Quintile 5	36.1%	36.2%	36.5%	37.7%	39.9%

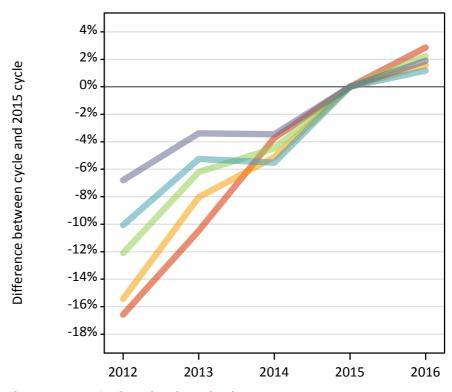
P.24 Placed 18 year old applicants from Wales by POLAR3 quintile: A level results day

Applicant Status	POLAR3	2012	2013	2014	2015	2016
Placed	Quintile 1	100	100	100	100	100
	Quintile 2	148	153	128	144	138
	Quintile 3	188	176	168	178	161
	Quintile 4	229	225	208	222	190
	Quintile 5	311	300	261	278	256

P.25 Placed 18 year old applicants from the UK by POLAR3 quintile: A level results day

Placed 18 year old applicants: change relative to 2015 cycle totals





P.26 Placed 18 year old applicants from the UK by POLAR3 quintile: A level results day

Applicant Status	POLAR3	2012	2013	2014	2015	2016
Placed	Quintile 1	17,230	18,480	19,880	20,650	21,240
	Quintile 2	25,390	27,610	28,480	30,020	30,490
	Quintile 3	32,810	35,010	35,660	37,330	38,170
	Quintile 4	41,630	43,860	43,730	46,280	46,830
	Quintile 5	58,300	60,430	60,390	62,550	63,740

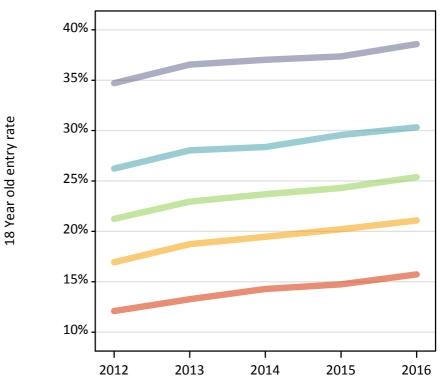
P.27 Placed 18 year old applicants from the UK by POLAR3 quintile: A level results day

Applicant Status	POLAR3	2012	2013	2014	2015	2016
Placed	Quintile 1	-17%	-10%	-4%	0%	3%
	Quintile 2	-15%	-8%	-5%	0%	2%
	Quintile 3	-12%	-6%	-4%	0%	2%
	Quintile 4	-10%	-5%	-6%	0%	1%
	Quintile 5	-7%	-3%	-3%	0%	2%

P.28 Placed 18 year old applicants from the UK by POLAR3 quintile: A level results day

Placed 18 year old applicants: entry rate





P.29 Placed 18 year old applicants from the UK by POLAR3 quintile: A level results day

Placed 18 year old applicants: entry rate

Applicant Status	POLAR3	2012	2013	2014	2015	2016
Placed	Quintile 1	12.1%	13.3%	14.3%	14.7%	15.7%
	Quintile 2	16.9%	18.7%	19.5%	20.2%	21.1%
	Quintile 3	21.2%	23.0%	23.7%	24.3%	25.4%
	Quintile 4	26.2%	28.0%	28.4%	29.6%	30.3%
	Quintile 5	34.7%	36.5%	37.0%	37.4%	38.6%

P.30 Placed 18 year old applicants from the UK by POLAR3 quintile: A level results day

Applicant Status	POLAR3	2012	2013	2014	2015	2016
Placed	Quintile 1	100	100	100	100	100
	Quintile 2	140	141	136	137	134
	Quintile 3	176	173	166	165	161
	Quintile 4	217	211	199	201	193
	Quintile 5	287	276	259	254	245