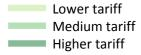


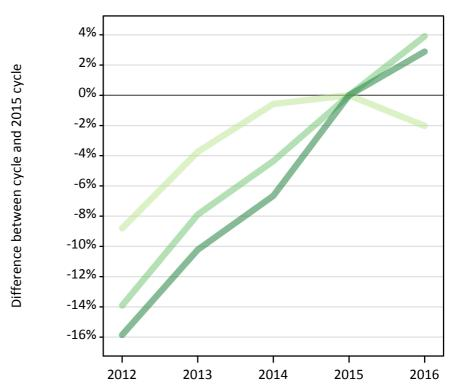
Daily Clearing Analysis: Tariff

Analysis at 00:05 on Friday 2 September 2016 (15 days after A level results day)

T.1 Placed applicants from all domiciles by tariff group: 15 days after A level results day

Placed applicants: change relative to 2015 cycle totals





T.2 Placed applicants from all domiciles by tariff group: 15 days after A level results day

Applicant Status	Tariff group	2012	2013	2014	2015	2016
Placed	Lower tariff	175,490	185,240	191,320	192,430	188,530
	Medium tariff	135,600	145,090	150,650	157,510	163,650
	Higher tariff	121,310	129,420	134,570	144,160	148,330

T.3 Placed applicants from all domiciles by tariff group: 15 days after A level results day

Placed applicants: change relative to 2015 cycle totals

Applicant Status	Tariff group	2012	2013	2014	2015	2016
Placed	Lower tariff	-9%	-4%	-1%	0%	-2%
	Medium tariff	-14%	-8%	-4%	0%	4%
	Higher tariff	-16%	-10%	-7%	0%	3%

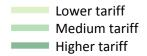
T.4 Placed applicants from all domiciles by tariff group: 15 days after A level results day

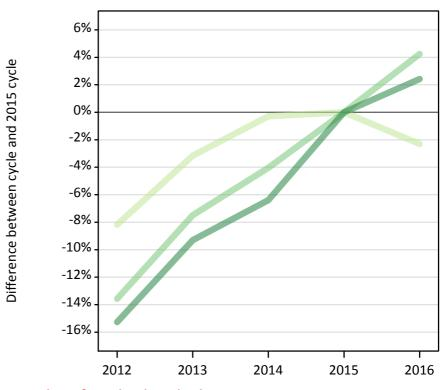
Placed applicants: absolute change relative to 2015 cycle totals

Applicant Status	Tariff group	2012	2013	2014	2015	2016
Placed	Lower tariff	-16,940	-7,190	-1,110	0	-3,900
	Medium tariff	-21,910	-12,430	-6,860	0	6,140
	Higher tariff	-22,850	-14,740	-9,590	0	4,170

T.5 Placed applicants from the UK by tariff group: 15 days after A level results day

Placed applicants: change relative to 2015 cycle totals





T.6 Placed applicants from the UK by tariff group: 15 days after A level results day

Applicant Status	Tariff group	2012	2013	2014	2015	2016
Placed	Lower tariff	165,210	174,230	179,390	179,920	175,770
	Medium tariff	120,050	128,490	133,280	138,900	144,790
	Higher tariff	95,600	102,330	105,620	112,830	115,570

T.7 Placed applicants from the UK by tariff group: 15 days after A level results day

Placed applicants: change relative to 2015 cycle totals

Applicant Status	Tariff group	2012	2013	2014	2015	2016
Placed	Lower tariff	-8%	-3%	-0%	0%	-2%
	Medium tariff	-14%	-7%	-4%	0%	4%
	Higher tariff	-15%	-9%	-6%	0%	2%

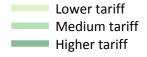
T.8 Placed applicants from the UK by tariff group: 15 days after A level results day

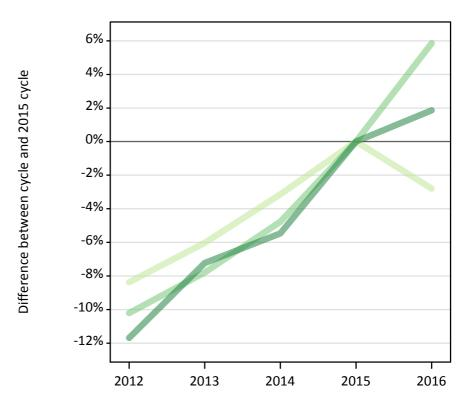
Placed applicants: absolute change relative to 2015 cycle totals

Applicant Status	Tariff group	2012	2013	2014	2015	2016
Placed	Lower tariff	-14,700	-5,680	-530	0	-4,150
	Medium tariff	-18,840	-10,410	-5,620	0	5,900
	Higher tariff	-17,230	-10,500	-7,220	0	2,730

T.9 Placed 18 year old applicants from the UK by tariff group: 15 days after A level results day

Placed 18 year old applicants: change relative to 2015 cycle totals





T.10 Placed 18 year old applicants from the UK by tariff group: 15 days after A level results day

Applicant Status	Tariff group	2012	2013	2014	2015	2016
Placed	Lower tariff	73,630	75,510	77,830	80,350	78,100
	Medium tariff	67,270	69,090	71,350	74,920	79,310
	Higher tariff	69,490	73,000	74,380	78,690	80,150

T.11 Placed 18 year old applicants from the UK by tariff group: 15 days after A level results day Placed 18 year old applicants: change relative to 2015 cycle totals

Applicant Status	Tariff group	2012	2013	2014	2015	2016
Placed	Lower tariff	-8%	-6%	-3%	0%	-3%
	Medium tariff	-10%	-8%	-5%	0%	6%
	Higher tariff	-12%	-7%	-5%	0%	2%


T.12 Placed 18 year old applicants from the UK by tariff group: 15 days after A level results day

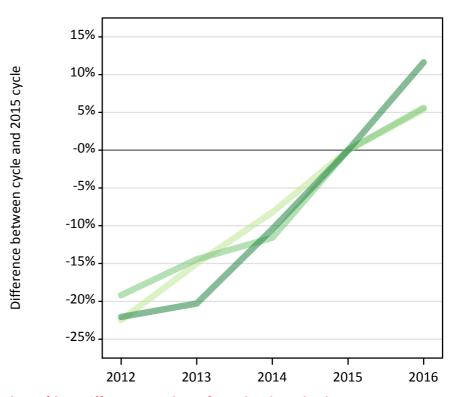
Placed 18 year old applicants: absolute change relative to 2015 cycle totals

Applicant Status	Tariff group	2012	2013	2014	2015	2016
Placed	Lower tariff	-6,730	-4,840	-2,520	0	-2,250
	Medium tariff	-7,650	-5,840	-3,580	0	4,390
	Higher tariff	-9,200	-5,690	-4,300	0	1,470

T.13 Placed applicants from the EU (excluding the UK) by tariff group: 15 days after A level results day

Placed applicants: change relative to 2015 cycle totals





T.14 Placed applicants from the EU (excluding the UK) by tariff group: 15 days after A level results day

Applicant Status	Tariff group	2012	2013	2014	2015	2016
Placed	Lower tariff	6,270	6,870	7,420	8,080	8,520
	Medium tariff	6,950	7,360	7,610	8,600	9,080
	Higher tariff	8,620	8,810	9,900	11,050	12,340

T.15 Placed applicants from the EU (excluding the UK) by tariff group: 15 days after A level results day Placed applicants: change relative to 2015 cycle totals

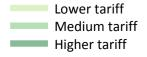
Applicant Status	Tariff group	2012	2013	2014	2015	2016
Placed	Lower tariff	-22%	-15%	-8%	0%	5%
	Medium tariff	-19%	-14%	-12%	0%	6%
	Higher tariff	-22%	-20%	-10%	0%	12%

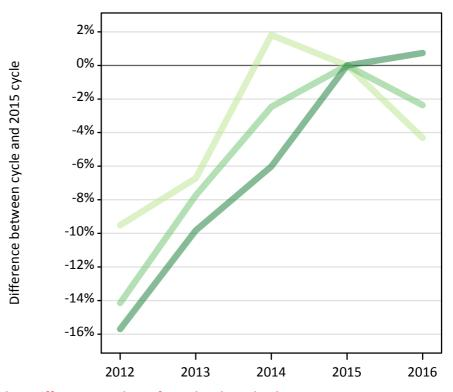
T.16 Placed applicants from the EU (excluding the UK) by tariff group: 15 days after A level results day Placed applicants: absolute change relative to 2015 cycle totals

Applicant Status	Tariff group	2012	2013	2014	2015	2016
Placed	Lower tariff	-1,820	-1,210	-660	0	430
	Medium tariff	-1,650	-1,240	-1,000	0	480
	Higher tariff	-2,440	-2,240	-1,150	0	1,290

T.17 Placed applicants from overseas (not EU) by tariff group: 15 days after A level results day

Placed applicants: change relative to 2015 cycle totals





T.18 Placed applicants from overseas (not EU) by tariff group: 15 days after A level results day

Applicant Status	Tariff group	2012	2013	2014	2015	2016
Placed	Lower tariff	4,010	4,140	4,520	4,440	4,240
	Medium tariff	8,600	9,240	9,770	10,020	9,780
	Higher tariff	17,090	18,280	19,060	20,280	20,430

T.19 Placed applicants from overseas (not EU) by tariff group: 15 days after A level results day

Placed applicants: change relative to 2015 cycle totals

Applicant Status	Tariff group	2012	2013	2014	2015	2016
Placed	Lower tariff	-10%	-7%	2%	0%	-4%
	Medium tariff	-14%	-8%	-2%	0%	-2%
	Higher tariff	-16%	-10%	-6%	0%	1%

T.20 Placed applicants from overseas (not EU) by tariff group: 15 days after A level results day

Placed applicants: absolute change relative to 2015 cycle totals

Applicant Status	Tariff group	2012	2013	2014	2015	2016
Placed	Lower tariff	-420	-300	80	0	-190
	Medium tariff	-1,420	-780	-250	0	-240
	Higher tariff	-3,180	-1,990	-1,220	0	150