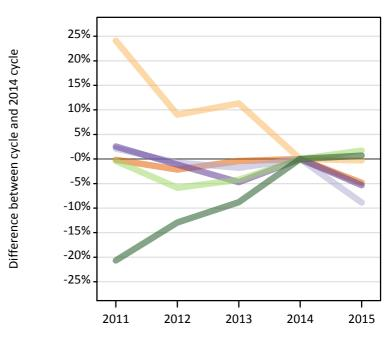


Deadline Applicant Statistics: October

Applicants for courses with 15 October deadline (2015 cycle)

A.1 Applicants for courses with 15 October deadline by domicile groupDifference between cycle and 2014 cycle





A.2 Applicants for courses with 15 October deadline by domicile group

Domicile of applicant	2011	2012	2013	2014	2015
England	36,070	35,350	35,970	36,120	34,370
Northern Ireland	1,260	1,110	1,130	1,020	1,010
Scotland	2,160	2,100	2,080	2,120	1,930
Wales	1,520	1,470	1,410	1,480	1,400
UK	41,010	40,030	40,600	40,740	38,720
EU (excluding UK)	6,210	5,870	5,970	6,230	6,340
Not EU	8,910	9,770	10,240	11,230	11,310
All	56,120	55,670	56,810	58,200	56,360

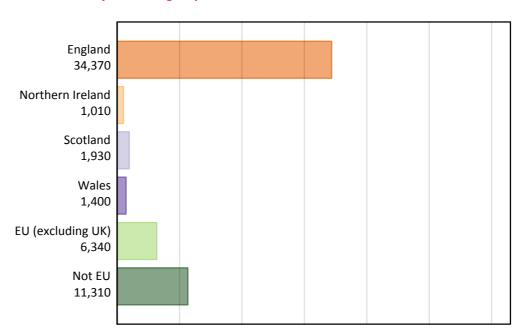
A.3 Applicants for courses with 15 October deadline by domicile group Difference between cycle and 2014 cycle

Domicile of applicant	2011	2012	2013	2014	2015
England	0%	-2%	0%	0%	-5%
Northern Ireland	24%	9%	11%	0%	0%
Scotland	2%	-1%	-2%	0%	-9%
Wales	3%	-1%	-5%	0%	-5%
UK	1%	-2%	0%	0%	-5%
EU (excluding UK)	0%	-6%	-4%	0%	2%
Not EU	-21%	-13%	-9%	0%	1%
All	-4%	-4%	-2%	0%	-3%

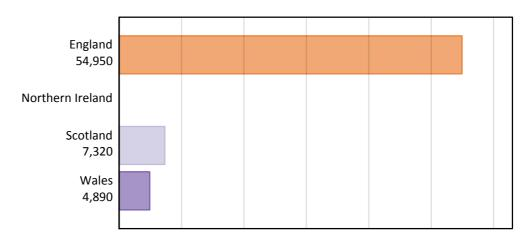
A.4 Applicants for courses with 15 October deadline by country of domicile and institution, 2015 cycle

	Country of institution					
Domicile of applicant	England	Northern Ireland	Scotland	Wales	UK	
England	34,330		2,750	3,260	34,370	
Northern Ireland	920		480	150	1,010	
Scotland	1,050		1,350	30	1,930	
Wales	1,370		130	510	1,400	
UK	37,680		4,700	3,940	38,720	
EU (excluding UK)	6,030		1,160	310	6,340	
Not EU	11,250		1,450	640	11,310	
All	54,950		7,320	4,890	56,360	

A.5 Applicants for courses with 15 October deadline by domicile group



A.6 Applicants for courses with 15 October deadline by country of institution



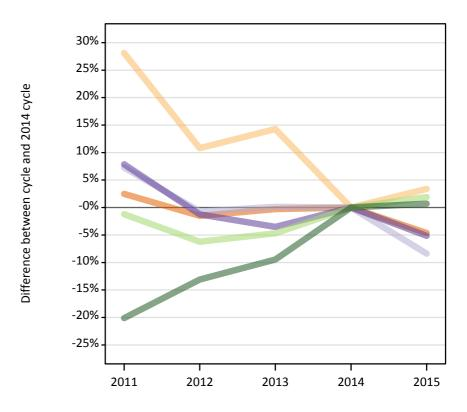
A.7 Applicants for courses with 15 October deadline by country of domicile and institution

Domicile of applicant	Country of institution	2011	2012	2013	2014	2015
England	England	36,050	35,330	35,950	36,090	34,330
	Northern Ireland					
	Scotland	3,020	2,790	2,920	3,180	2,750
	Wales	2,630	2,440	2,550	2,850	3,260
	UK	36,070	35,350	35,970	36,120	34,370
Northern Ireland	England	1,190	1,020	1,030	920	920
	Northern Ireland					
	Scotland	670	570	600	540	480
	Wales	150	120	120	130	150
	UK	1,260	1,110	1,130	1,020	1,010
Scotland	England	1,250	1,080	1,050	1,090	1,050
	Northern Ireland					
	Scotland	1,530	1,510	1,510	1,540	1,350
	Wales	50	30	20	30	30
	UK	2,160	2,100	2,080	2,120	1,930
Wales	England	1,490	1,440	1,380	1,450	1,370
	Northern Ireland					
	Scotland	120	130	130	140	130
	Wales	540	530	500	520	510
	UK	1,520	1,470	1,410	1,480	1,400
UK	England	39,970	38,870	39,410	39,550	37,680
	Northern Ireland					
	Scotland	5,350	4,990	5,160	5,400	4,700
	Wales	3,370	3,120	3,190	3,530	3,940
	UK	41,010	40,030	40,600	40,740	38,720
EU (excluding UK)	England	6,030	5,590	5,640	5,890	6,030
	Northern Ireland					
	Scotland	1,170	1,200	1,260	1,310	1,160
	Wales	290	230	250	250	310
	UK	6,210	5,870	5,970	6,230	6,340
Not EU	England	8,860	9,720	10,180	11,170	11,250
	Northern Ireland					
	Scotland	1,200	1,360	1,350	1,600	1,450
	Wales	400	420	400	510	640
	UK	8,910	9,770	10,240	11,230	11,310
All	England	54,870	54,180	55,220	56,600	54,950
	Northern Ireland					
	Scotland	7,720	7,550	7,770	8,310	7,320
	Wales	4,060	3,770	3,840	4,300	4,890
	UK	56,120	55,670	56,810	58,200	56,360

A.8 First time applicants for courses with 15 October deadline by domicile group

Difference between cycle and 2014 cycle





A.9 First time applicants for courses with 15 October deadline by domicile group

Domicile of applicant	2011	2012	2013	2014	2015
England	31,920	30,680	31,060	31,150	29,710
Northern Ireland	1,100	950	980	860	890
Scotland	1,930	1,790	1,800	1,800	1,650
Wales	1,380	1,270	1,240	1,280	1,220
UK	36,340	34,690	35,080	35,090	33,460
EU (excluding UK)	5,660	5,370	5,460	5,730	5,840
Not EU	8,400	9,130	9,520	10,510	10,590
All	50,390	49,190	50,060	51,330	49,890

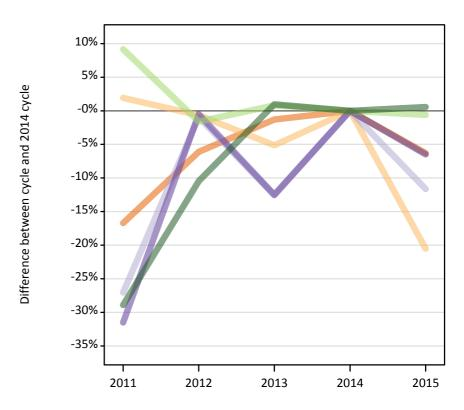
A.10 First time applicants for courses with 15 October deadline by domicile group Difference between cycle and 2014 cycle

Domicile of applicant	2011	2012	2013	2014	2015
England	2%	-2%	0%	0%	-5%
Northern Ireland	28%	11%	14%	0%	3%
Scotland	7%	-1%	0%	0%	-8%
Wales	8%	-1%	-4%	0%	-5%
UK	4%	-1%	0%	0%	-5%
EU (excluding UK)	-1%	-6%	-5%	0%	2%
Not EU	-20%	-13%	-9%	0%	1%
All	-2%	-4%	-2%	0%	-3%

A.11 Reappliers for courses with 15 October deadline by domicile group

Difference between cycle and 2014 cycle





A.12 Reappliers for courses with 15 October deadline by domicile group

Domicile of applicant	2011	2012	2013	2014	2015
England	4,150	4,670	4,910	4,980	4,670
Northern Ireland	160	160	150	160	120
Scotland	230	320	280	320	280
Wales	140	200	180	200	190
UK	4,670	5,340	5,520	5,650	5,260
EU (excluding UK)	550	490	510	500	500
Not EU	510	640	720	720	720
All	5,730	6,480	6,740	6,870	6,480

A.13 Reappliers for courses with 15 October deadline by domicile group Difference between cycle and 2014 cycle

Domicile of applicant	2011	2012	2013	2014	2015
England	-17%	-6%	-1%	0%	-6%
Northern Ireland	2%	-1%	-5%	0%	-21%
Scotland	-27%	-1%	-13%	0%	-12%
Wales	-32%	-1%	-13%	0%	-7%
UK	-17%	-5%	-2%	0%	-7%
EU (excluding UK)	9%	-2%	1%	0%	-1%
Not EU	-29%	-10%	1%	0%	1%
All	-17%	-6%	-2%	0%	-6%

A.14 Applicants for courses with 15 October deadline by country of domicile and age group

Selected age groups split by first time applicants and reappliers

Domicile of applicant	Age group	2011	2012	2013	2014	2015
England	18	23,850	24,320	24,250	24,110	23,500
	19	4,430	3,740	4,410	4,340	3,880
	19 First time applicant	2,050	1,180	1,530	1,530	1,430
	19 Reapplier	2,380	2,550	2,890	2,800	2,440
Northern Ireland	18	910	830	830	740	730
	19	190	150	140	140	140
	19 First time applicant	60	20	20	20	30
	19 Reapplier	130	130	120	120	100
Scotland	18	1,350	1,270	1,300	1,270	1,150
	19	310	330	300	330	320
	19 First time applicant	200	180	150	170	170
	19 Reapplier	110	160	150	160	150
Wales	18	1,040	990	940	970	910
	19	160	180	140	160	160
	19 First time applicant	80	60	50	60	60
	19 Reapplier	80	120	90	100	100

A.15 Applicants for courses with 15 October deadline by country of domicile and age group

Difference between cycle and 2014 cycle for selected age groups split by first time applicants and reappliers

Domicile of applicant	Age group	2011	2012	2013	2014	2015
England	18	-1%	1%	1%	0%	-3%
	19	2%	-14%	2%	0%	-11%
	19 First time applicant	34%	-23%	0%	0%	-6%
	19 Reapplier	-15%	-9%	3%	0%	-13%
Northern Ireland	18	23%	13%	12%	0%	-1%
	19	36%	5%	-3%	0%	-1%
	19 First time applicant	195%	-20%	-10%	0%	70%
	19 Reapplier	9%	9%	-2%	0%	-13%
Scotland	18	6%	0%	2%	0%	-9%
	19	-7%	0%	-10%	0%	-4%
	19 First time applicant	14%	1%	-14%	0%	0%
	19 Reapplier	-30%	-2%	-4%	0%	-8%
Wales	18	6%	1%	-3%	0%	-7%
	19	1%	11%	-13%	0%	-3%
	19 First time applicant	47%	11%	-9%	0%	7%
	19 Reapplier	-23%	11%	-15%	0%	-8%

A.16 Technical notes and definitions

Applicants have been able to submit applications for 2015 courses since early September.

15 October is the 'equal consideration' deadline for Medicine/Dentistry/Veterinary courses and courses at the universities of Oxford and Cambridge.

This statistical release covers applicants that have applied for courses with a 15 October deadline and is a near complete measure of the demand for the courses covered by the deadline.

Counts of the number of applicants reported have been rounded to the nearest 10 applicants, this may result in instances where totals do not equal the sum of the components. Proportional changes have been rounded to the nearest whole percentage point.

Applicants to courses in Northern Ireland are not shown to avoid disclosing figures for individual providers.

Age

This statistical release uses country-specific age definitions which align with the cut off points for school/college cohorts within the different administrations of the UK. For England and Wales ages are defined on the 31 August, for Northern Ireland on the 1 July and for Scotland on the 28 February the following year. Defining ages in this way matches the assignment of children to school cohorts. For applicants outside of the UK the cohort cut off for England and Wales has been used.

Applicants

A person who has made an application in the UCAS system during the cycle reported, this includes those who submit applications for deferred entry.

Country of institution

An applicant may be counted once for each institution country they have applied to. If an applicant has applied to institutions in multiple countries then the applicant is counted once within each country of institution applied to.

Domicile

Declared area of permanent residence. The Channel Islands and the Isle of Man have been assigned as 'Not EU'.

First time applicant

An applicant that did not apply to the UCAS scheme in the previous cycle.

Reapplier

An applicant that applied to the UCAS scheme in the previous cycle.